





VERSION 1



0

0

We equip our customers and communities to build a brighter future.

Herc Rental ProResources provides customers in manufacturing, petroleum refining, pulp and paper processing, power generation and more with an industrial line of products and services that include equipment, supplies, tools, customized mobile tool rooms and high-tech asset management systems. Whether your goal is improved efficiency or a cleaner and safer facility, Herc Rentals can help. With our strategically-placed ProResources locations spread across North America, we can get you the tools you need when you need them.



PROSOLUTIONS

TABLE OF CONTENTS

AIR TOOLS

Air Drills13
Air Grinders13
Air Impact Wrenches14
Air Manifold14
Air Powered Fans15
Air Saws15
Fans + Blowers16
Busters17
Hammers17
Rock Drills17

ELECTRICAL TOOLS

Drills	19
Drills Presses	19
Grinders	20
Saws	20

HYDRAULIC TOOLS

Jack + Cylinders	22
Hydrostatic Test Pumps	23
Split Flow Pump	23
Hydraulic Torquing Tools	24
Pneumatic Torquing Tools	24
Manual Torquing + Accessories	25
Tensioning Equipment	25

LIGHTING

Small Portable	28
Hazardous Location	29
Light Towers	31
Lighting Performance	33

MECHANICAL + ELECTRICAL TRADES

Pipe Threading
Pipe Groover
Pipe Accessories 34
Pipe Beveling Tools 34
Crimpers 35
Pipe Stands + Vises 35
Cable Pulling + Conduit Bending 36
Sheaves
Rollers
Strut Shear Kit 38
Fusion Machines 39
Flange Spreaders 40

RIGGING

Chain Falls	43
Push and Gear Trolleys	46
Material Contractor lifts	47
Hand Trucks + Dollies	47
Ergonomic Arm	48
EksoZeroG Quick Reference	49

STORAGE + JOB TRAILERS

Containers									47
Mobile Tool Trailer									48

WELDING

Plasma Cutters	. 51
Welders	52
Welding Solution	54
Welding Quick Reference	55

ProResources Branch Locations57



Safety First

Safe operation of our rental equipment is a top priority. SAFETY FIRST. SAFETY ALWAYS.

We offer Equipment Safe Operation Training with topnotch instructors for many of the equipment categories we rent.

All courses include hands-on practical training and evaluation. Upon successful course completion, you'll be issued a wallet card and certificate for the following operator certification courses:

- Aerial (Scissor, Boom, Manually Propelled AWP)
- Forklift Class I, IV, V
- Variable Reach & Straight Mast Forklift Class VII

Training is available at your local branch or we can come to your job site.

Rental Terms

Herc Rentals provides daily, weekly, monthly and longterm rentals. Acceptable forms of payment are checks and major credit cards, or if you're a frequent customer, we invite you to open a commercial account with us.

Please note: two forms of identification are required from all customers who do not have a commercial account, preferably a valid driver's license and a major credit card.

For your convenience, visit HercRentals.com/us/credit to download, or complete our online credit application.

Transportation Services

Herc Rentals has one of the largest equipment delivery and service fleets in North America. Utilizing our special delivery fleet, we ensure your equipment arrives safely and on time.

Rental Protection Plan (RPP)

Herc Rentals provides peace of mind with RPP covering accidental damage or theft of equipment during the rental period. It can also be used to supplement your Certificate of Insurance (COI). Herc Rentals will limit your liability to a customer contribution of \$500 per item or 10% of the repair cost, whichever is less.

Refueling and Cleaning Services

All equipment is delivered clean and with a full tank of fuel, and if returned in the same condition, no charges apply. For your convenience upon return, we offer cleaning and refueling services.

REFUELING: Customer must refuel to starting level prior to return; or, refuel upon return. Fees will be based on gallons used. Refueling rates include costs for fuel tanks, maintenance, and labor.

CLEANING: Equipment must be cleaned prior to return; if not returned clean, fees will be assessed to bring equipment to rental-ready condition. Cleaning rates include costs for labor and materials.

Preventative Maintenance Services

To maintain the highest level of operating performance of our fleet of generators, pumps, carry deck cranes and similar equipment, Herc Rentals performs preventative maintenance as recommended by the manufacturer. In addition, Herc Rentals complies with all inspection requirements and applies a Preventative Maintenance (PM) Charge associated with performing the maintenance and service. The PM charge is a per hour charge that is applied to every hour the Equipment is operating or running while on rent. The PM charge is between \$1 - \$4 depending on the type and size of the Equipment and the number of hours which is determined by the meter machine installed on the Equipment. PM charges are billed monthly based on 160 hours of use. At time of final invoice, the PM charge for the time on rent will be adjusted up or down to reflect actual hours used. Inspection fees may apply separately or as part of the PM Charge. The PM charge is not a tax, or a government mandated charge and Herc Rentals may change it from time to time in its discretion.



For a complete description of our services and associated charges, visit HercRentals.com



SAFETY TRAINING FOCUS **ON YOU**

At Herc Rentals, we have the equipment safety training where and when you need it. We have a wide range of high quality operator safety training classes. Our classroom and hands-on training sessions help meet your training requirements while preparing each operator to get the job done right.

Familiarization Upon Delivery

Upon delivery, the Driver shall complete the following with the person receiving the Aerial Platform/Forklift:

 Identify the weather resistant compartment (for manual storage)

- · Confirm that the manuals, as specified by the
- manufacturer, are on the Aerial Platform/Forklift.

 Review control functions with the operator or person designated by the customer

 Review safety devices specific to the model Aerial Platform/Forklift being delivered

General Training

Our General Training format includes:

• Formal instruction (e.g., lecture, discussion, written material and manufacturer's training material)

• Practical training (demonstrations and exercises performed by the trainee)

• Evaluation of the operator's performance in the workplace (In collaboration with the customer)

In our courses we review:

- Equipment-related topics
- Workplace-related topics
- Plant/Site specific rules
- Personal protective equipment requirements

Difference Between General Training + Familiarization

GENERAL TRAINING

FAMILIARIZATION

- Classroom/Formal Training
- Hands-On Instruction only
- Hands-On Evaluation

- Time 10-45 minutes

Familiarization Does Not Satisfy **Requirements for Certification**

Herc Rentals can deliver Equipment Safe Operation Training to our customers using our Qualified Instructors for the following equipment we rent:

Powered Industrial Trucks (Forklifts) as required by OSHA 1910.178 and 1926.602:

- Internal Combustion Engine Trucks (solid/cushion tires) (Class IV)
- Internal Combustion Engine Trucks (pneumatic tires) (Class V)
- Rough Terrain Forklift Trucks (straight/vertical mast and variable/ extended reach) (telescopic)(Class VII)
- Electric Motor Rider Trucks (Class I)
- Electric Motor Narrow Aisle Trucks (Class II)
- Electric Motor Hand Trucks or Hand/Rider Trucks (Class III)

Mobile Elevated Aerial Platforms (formerly Aerial Work Platform) covered by ANSI/SIA Standards:

- Vehicle Mounted Towable Boom Lift
- Manually Propelled Elevating Platform
- Boom Supported Elevating Work Platform
- Self-Propelled Elevating Work Platform

Other Equipment Safe Operator Training Courses Offered

- Skid Steer Backhoe
- Atrium Boom Lift Excavator

Train the Trainer Courses

- Mobile Elevated Work Platform (formerly Aerial Work Platform)
- Powered Industrial Trucks (Forklifts)

Silica Dust Training

• Silica Dust (Table 1)



DELIVERY FLEET

Providing Solutions and Delivering Them Too

Herc Rentals offers a full-service delivery, all trackable from the palm of your hand. You have the ability to monitor the gear from the moment it leaves our yard until it is delivered to your job site. With our wide array of delivery vehicles, we have everything to meet all of your transportation needs.





Herc Rentals[®]





ProContractor Tools Delivery Truck

Designed for PCT quick delivery. Small enough to make deliveries in metro/city area. Is equipped with a tow package for trailers and towable fleet.



Remediation Delivery Trailer

Great for PCT and Remediation as the trailer is equipped with proper tie down points and fold out ramp/ liftgate. When the pick-up or box truck is not large enough you can add the trailer to deliver all your equipment at once.



Remediation Delivery Truck

Designed for Climate and Remediation. Small enough to make deliveries to metro/city area. Equipped with a tow package, fleet can be delivered with just the box truck or box truck and trailer combo.



Mobile Tool Room

Provides an easy and functional way to manage numerous tools on location. Allow Herc Rentals professionals to assist you in our tool management system for your next project.



Roll Off Delivery Truck

Designed for a Classic Branch. Small enough to make deliveries to metro/city area. Medium Duty truck that allows the driver to load/unload on a flat surface to provide extra safety. This truck allows the branch to deliver a wide range of equipment since the bed lays flat on the ground and has a very minimal load degree angle.



Roll Back Delivery Truck

Designed for classic fleet. This is a heavy duty truck solution that has the ability to deliver in the city. This truck is good to use when you cannot fit a tractor trailer onsite.



Delivery Truck with Traveling Trailer

Designed for a Classic Branch. This is the main truck that is used to deliver equipment. This truck has the largest weight capacity and deck space to allow a driver to deliver and pickup numerous pieces of equipment.



7

NEW INNOVATIVE PRODUCTS NOW AVAILABLE IN OUR INVENTORY



GENERAC/CUBE+ HYPER



The CUBE+ HYPER light tower is equipped with Omnia[®] LED Technology allowing the operator to point the floodlights in every direction, to provide 360° illumination.

- Extend run times by 300% compared to Metal Halide
- Power Zone auto light controller for dusk to dawn operation or 7-day scheduler
- Telematics enabled for remote on/off and fuel level monitoring
- Qty (16) fit on a 48-foot truck







XMT 350-6 PACK RACK

Conveniently houses multiple power sources, an ideal system for onsite applications including construction and shipbuilding.

FUEL BURN

27.5ft MAST HEIGHT

300hrs

210 ft LIGHT RANGE

Herc

TELEMATICS

- Auto adjusts to supplied input power 208-575V 1PH or 3PH
- Loaded with operator productivity features







Shore Power Direct power for continuous operation



FUSION MACHINE NEW

Rolling 28 fuses HDPE pipe from 2 inch to 8 inch. Fusion machine is offered with either low or high force cylinders, and have a fuse pressure of up to 1,500 psi.

MCELROY/ROLLING 28

- Removable 3 or 4-jaw carriage for in ditch use
- Wheeled chassis allows easy maneuvering on the job site
- Hydraulic facer for facing the heaviest wall pipe with ease
- Serrated jaws & inserts keep pipe from slipping during fusion





NEW TENSIONING EQUIPMENT

The STS imperial bolt tensioner range is designed for topside operation in a wide variety of applications including pipeline flanges, heat exchangers, pressure vessels, compressor covers, boiler feed pumps, anchor bolts and many others.

HI-FORCE/STS

- Nitrocarburised piston
- · Single acting design with manual piston retraction
- Dual quick connect couplings for easy connection
- Interchangeable accessories to cover multiple stud bolt sizes using same tensioner

NEW ERGONOMIC ARM

EKSO/ZERO G ARM

EksoZeroG helps ease the physical burden on construction and demolition workers.

The EksoZeroG is a product that attaches to an aerial lift or scaffolding and uses two spring-arms to counterbalance the weight of heavy tools.

- · Avoid injury using tools that feel weightless
- Maintain full, active crews and increase productivity
- Keep workers safe



OUR OPERATIONS ON THE ENVIRONMENT

COMMITMENT TO SUSTAINABILITY



Environmental Management Policy

We are committed to minimizing the impact of our equipment rental operations on the environment by implementing programs that incorporate sound environmental policy. We will operate in accordance with all relevant local, state, and federal regulations and will strive to use pollution prevention and best management practices throughout our branches to:

- Handle, store, and dispose of substances that are defined as hazardous material in compliance with local, state, and federal regulation;
- Reduce, reuse, and recycle our waste products as much as possible;
- Minimize water consumption and ensure safe water treatment within our branches by incorporating innovative design of waste water treatment systems;
- Minimize energy consumption by employing energy reducing initiatives;
- Conduct regular training for staff working in and around petroleum storage tanks to inform on hazardous materials stored onsite,

as well as regular inspections of storage tanks, dispensers, and critical safety devices;

- When required by local, state, and federal regulations, develop and maintain appropriate emergency and spill response programs;
- Whenever possible, purchase products and services that do the least damage to the environment and communicating this commitment to our vendors;
- Monitor the environmental impact of our business practices and review our progress on a continual basis; and
- Promote environmental stewardship and best management practices to our customers that utilize rental equipment.

YOU'RE COVERED

ProRPP protects you against the cost of damaged or stolen gear.

100% COVERED NO FORMS NO WORRIES

By accepting our rental protection plan, ProRPP, Herc Rentals will waive 100 percent of the repair/replacement cost of damaged or stolen gear. When you return damaged gear or provide a police report for stolen gear, Herc Rentals will cover the damage and replacement cost - no questions asked. This provides you with a truly worry-free rental experience.



ProRPP Saves you money!

Example: A Compact Track Loader is damaged while on rent. The repair costs total is \$8,000:

	WITHOUT PRORPP	WITH PRORPP	
Rental Cost	\$2,000	\$2,000	
RPP Cost (15%)	\$0	\$300	Pay this NOW
Initial Out of Pocket Cost	\$2,000	\$2,300	- I.
Repair Cost	\$8,000	\$0	
Out of Pocket Cost	\$10,000	\$2,300	•
Savings	\$0	\$7,700	To save this LATER



For more information about our rental protection plans visit HercRentals.com or scan code.

PROCONTRACTOR

AIR IMPACT WRENCH IR/3955B1TI

AIR TOOLS All The Gear You Need.

Crack. Break. Bust. Chip. Power through what you need to do with powerful air tools. Whether you're drilling through rocks, breaking up pavement of busting rivets on your next demo job, these strong, rugged tools use compressed air to help you handle your toughest tasks.

We have a selection of models across multiple categories, so you can rest assured we have the right tool for your projects.

Air Manifold Air Drills Air Grinders Air Saws Air Impact Wrenches Air Powered Fans Fans + Blowers Busters

Hammers Rock Drills



ayton

hercrentals.com Call 888-777-2700 for rates and reservations.





AIR DRILLS

Ingersoll Rand SUNITEC



IR/1PT38ST4

- Compact and light weight
- Variable speed control
- · Contoured rear radius provides comfortable, convenient position for gripping.



CS UNITEC/22404001

Safety clutch for overloading and jamming

- Hammer drill holes in concrete, brick + masonry
- Straight drilling of steel and wood

MAKE	MODEL	ТҮРЕ	SIZE	CFM @ 90PSI	RPM	CAT CLASS
Cleco	15DP	Horizontal	1/2"	15	160 rpm	120-3500
IR	728LA2	Horizontal	3/8"	3.20	3,800 rpm	120-3510
CS Unitec	22404001	Rotary	3"	31	0-625 rpm	100-1180
CS Unitec	EC080AK	Magnetic	3"	-	4 speed	130-1260

AIR GRINDERS



IR/HD180RG4

- Ideal for heavy duty stock removal
- Vibration dampening handle
- Superior power to weight ratio



IR/HA120RP1045

- Industrial duty material removal with burrs grinding wheels and coated abrasives
- Powerful vane motor •
- Optimized for general industrial use



IR/88V60P

- Solid steel motor and arbor housing
- · Built-in mist lubricator automatically oils motor
- · Heavy-duty, double-row ball bearings

MAKE	MODEL	ТҮРЕ	DIAMETER	ARBOR	FREE SPEED	WEIGHT	CAT CLASS
IR	HD180RG4	7" Batwing	1/4" collet	3/8"	600 rpm	8.75 lbs	120-3050
IR	HA120RP1045	4" Right angle	1/4" collet	3/8"	12,000 rpm	3.6 lbs	120-3010
IR	88V60P	Horizontal	1/4" collet	3/8"	6,500 rpm	8.75 lbs	120-3020





(IR) Ingersoll Rand

AIR IMPACT WRENCHES



TEXAS PNEUMATIC TOOLS, INC.



IR/**2925Ti**

- Titanium hammer case
- Pressure fed lubrication mechanism
- Twin hammer mechanism



IR/**3955B1Ti**

- Titanium hammer case
- Twin hammer mechanism
- 7-vane reverse-bias motor

MAKE	MODEL	DRIVE	MAX TORQUE	SPEED	WEIGHT	CAT CLASS
Cleco	9525	3/8"	510	8,000 rpm	2.9 lbs	135-2560
IR	MP-1700	1/2"	370	6,500 rpm	5.3 lbs	135-2580
IR	2925Ti	3/4"	1,450	5,200 rpm	12 lbs	135-2590
IR	2925B2Ti	1"	1,600	6.500 rpm	15.20 lbs	135-2600
IR	3955B2Ti	1-1/2"	5,000	295 rpm	36.5 lbs	135-2610
IR	3955B1Ti	1-1/2" Spline	5,000	2,750 rpm	34.6 lbs	135-2620

AIR MANIFOLD



TX/TX-2AMF

- Use when there is a need to have multiple outlets of air to supply various pneumatic tools simultaneously
- Drain valve on bottom of tank
- Units can be linked together by replacing the square plug with a hose coupling



MAKE	MODEL	TANK CAPACITY	INLET	OUTLETS	WORKING PRESSURE	WEIGHT	CAT CLASS
Texas Pneumatic	TX-2AMF	15 Gal (ASME)	(1) 2in 4-Prong Coupling	(8) 3/4 in Ball Valves w/ Crows Ft Couplings	200 psi	63 lbs	140-3580
Texas Pneumatic	TX-4AMF	30 Gal (ASME)	(1) 2in 4-Prong Coupling	(8) 3/4 in Ball Valves w/ Crows Ft Couplings	200 psi	115 lbs	140-3580

HercRentals[®]



Call 888-777-2700 for rates and reservations

(R) Ingersoll Rand SUNITEC

IR/**S80**

- Faster removal and tightening of large fasteners
- Precision ball and cam impact mechanism
- Portable, easy to handle or suspend



IR/SRA010A1


- Titanium hammer case
- Pressure fed lubrication mechanism
- Twin hammer mechanism



CS UNITEC/5 1212 0010

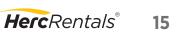
- Titanium hammer case
- Twin hammer mechanism
- 7-vane reverse-bias motor

MAKE	MODEL	ТҮРЕ	BLADE SIZE	CFM @ 90PSI	CAT CLASS
IR	\$80	Circular	8-1/4"	67	120-3600
IR	SRA010A1	Reciprocating	2-3/8"	51	120-3610
CS Unitec	5 1212 0010	Hack saw	2-3/8"	51	120-3620
CS Unitec	5 6003 0010	Portable Band	44-7/8" x 1/2"	21	120-3630



- Operates on compressed air or steam
- Can be used as a blower or exhauster
- Can be used as a blower or exhauster
- Ventilation of tanks, process vessels, or other confined areas
- Use as blower or exhauster
- 4" blade design produces high airflow at lower RPM
- Swing Gates allow ventilation ports to be used as additional entry or exit points for confined spaces.

MAKE	MODEL	AIRFLOW	INSIDE DIAMETER	DIMENSIONS (LWH)	WEIGHT	CAT CLASS
Texas Pneumatic	TX-3-AM	60 psig - 863 cfm / 80 psig - 1,067 cfm / 100 psig - 3,698 cfm	3"	32" x 7.3" x 7"	10 lbs	710-1220
Texas Pneumatic	TX-6-AM	60 psig - 2,560 cfm / 80 psig - 3,020 cfm / 100 psig - 3,698 cfm	6″	44" x 11.2" x 12.5"	25 lbs	710-1240
Texas Pneumatic	TX-8-AM	60 psig – 2,560 cfm / 80 psig - 3,020 cfm / 100 psig – 3,698 cfm	8"	46.5" x 14.3" x 14.3"	36 lbs	710-1260
Texas Pneumatic	TX-10-AM	40 psig - 4,898 cfm / 60 psif - 6,182 cfm / 80 psif - 7,304 cfm	10″	48" x 16.8" x 15.8"	43 lbs	710-1280
Texas Pneumatic	TX-JF12	60 psig - 2,161 cfm / 80 psig - 2,550 cfm / 100 psig - 2,866 cfm	12"	11" x 12.3" Diameter	41 lbs	710-1300
Texas Pneumatic	TX-JF20	60 psig - 7,600 cfm / 80 psig - 9,100 cfm / 100 psig - 10,420 cfm	20″	12" x 24.5" Diameter	96 lbs	710-1360
Texas Pneumatic	TX-JF24	60 psig - 11,005 cfm / 80 psig - 12,848 cfm / 100 psig - 16,136 cfm	24"	12" x 31.3" Diameter	131 lbs	710-1320



HercRentals.com

FANS + BLOWERS



COPPUS/Vano 175 CV

- Accepts ducting at inlet and outlet ends
- Ideal for ventilating confined spaces
- High Volume High Static pressure



MASTER/MB-PO813-DC25

- Manhole blower with integrated 25-foot ducting
- Ideal for confined space ventilation
- ETL listed for North American safety standards



SCHAEFER/VKM42-2-B-0

- 2-speed fan and a polyethylene housing for durability
- Portable solution for ventilating large areas
- Ideal for personal comfort or livestock and equipment cooling needs



BREEZER MOBILE COOLING/PB10-A-06B

- Can effectively cool up to 3,000 sq. ft. out to 80 feet
- Used as cooling stations at outdoor special events
- Fan is removable and can be stored in the tank during transport



TEMPEST/24-HD

- EX Model rated for Class I (Group C & D) and Class II (Group F & G) Environments
- Can be ducted up to 500 feet
- Solid steel roll cage frame with 10" rubber wheels

۲	IAKE	MODEL	AIRFLOW	INSIDE DIAMETER	DIMENSIONS (LWH)	AMP DRAW	CAT CLASS
C	COPPUS	175 CV	1,500 cfm	8"	39" x 11.4" x 13.8"	73 lbs	700-1220
C	COPPUS	250 CV	3,000 cfm	12"	-	86 lbs	700-1222

MAKE	MODEL	AIRFLOW	DIMENSIONS (LWH)	MOTOR	AMP DRAW	CAT CLASS
TEMPEST	24-HD	13,000 cfm	28.8" x 26" x 34.5"	1 hp	13.4 amps, 115v	700-1180
TEMPEST	24-HD-EP	13,000 cfm	28.8" x 26" x 34.5"	1 hp	13.4 amps, 115v	700-1240
Breezer Mobile Cooling	PB10-A-06B	14,000 cfm	46" x 29.5" x 42"	1 hp	9 amps, 115v	700-1280
Master	MB-PO813-DC25	930 cfm	36.3" x 12.5" x 14.5"	1/3 hp	2.2 amps, 115v	700-1420
Schaefer	VKM42-2-B-0	16,600 - 10,900 cfm	45.5" x 22" x 45.8"	1 hp	12.3 amps, 115v	925-3126



HAMMERS



APT/CHIPPING HAMMER 264H/18671

• Light concrete demolition

BUSTERS



APT/M133CN/18768

- Medium to heavy demolition work
- Meets the weight requirements for bridge deck

MAKE	MODEL	ТҮРЕ	HANDLE	SHANK SIZE	STROKE	врм	CFM	WEIGHT	AIR INLET NPT	CAT CLASS
APT	264H	Hammer	D-Handle	.580 Hex	4"	1,375	34-36 @ 90 psi	15 lbs	7/8-24	120-1520
APT	M133CN/18768	Busters	D-Handle	11 x	8″	1,140	42-46 @ 90 psi	30 lbs	1/2 Female	120-2030

ROCK DRILLS





APT/**M137**

- Lightweight for drilling holes for anchor bolts
- Converts from a drilling tool to a percussion tool
- Built-in automatic oiler

APT/M115



137

- Granite, hard-faced rock, quarry drilling
- Adaptable wet drilling application



APT/**M155**

- Granite, hard-faced rock, quarry drilling
- Adaptable wet drilling application

MAKE	MODEL	SHANK SIZE	STROKE	врм	CFM	WEIGHT	AIR INLET NPT	CAT CLASS
APT	M115	7/8" X 3-1/4"	1-3/8″	2,900	32-36 @ 90 psi	19 lbs	3/8 Male	120-1760
APT	M137	7/8" X 3-1/4"	2-5/8″	2,300	85-90 @ 90 psi	38 lbs	1/2 Male	120-1780
APT	M155	7/8" X 3-1/4"	3"	2,100	110-120 @ 90 psi	61 lbs	3/4 Male	120-1820



AIR TOOLS





PROCONTRACTOR

DRILL PRESS MILWAUKEE/4210-1

ELECTRIC TOOLS All The Gear You Need.

Getting the job done right requires the right tool. Make sure you have what you need by checking out our selection of power tools, including saws, grinders, and drills.

Having the proper tools makes it easier for you to finish your projects on schedule. Our rental options help maximize your budget so you can make the most of every dollar.

Drills Drill Presses Grinders Saws



hercrentals.com Call 888-777-2700 for rates and reservations.





DRILLS



DEWALT/DW130V

- Variable speed and reverse available for mixing
- Lightweight and soft grip handles for user comfort
- Multiple positions for all drilling and mixing



DEWALT/DW297

- Impact wrench with soft grip handle
- Forward/reverse rocker switch



DEWALT/DW124K

- Stud and joist drill kit with adjustable handles
- Low speed/high torque gear settings

MAKE	MODEL	ТҮРЕ	CHUCK SIZE	SPEED RANGE	AMP RATING	WEIGHT	CAT CLASS
Dewalt	DW130V	1/2 in Drill	1/2"	0-550 rpm	9A	7.5 lbs	100-1550
Dewalt	DW124k	Right Angel Drill	1/2"	300-1,200 rpm	11.5A	14 lbs	100-6000
Dewalt	DW297	Impact Wrench	3/4"	1,600 rpm	7.5A	11 lbs	130-1680

DRILL PRESSES



MILWAUKEE/4210-1

- Electromagnetic drill press
- + $\frac{3}{4}$ inch chuck for fast and easy bit changes
- 350 no load RPM geared low for maximum torque



CS UNITEC/MAB 525

- Powerful and reliable
- Quick-change keyless cutter system
- Integrated cutting oil reservoir

MAKE	MODEL	ТҮРЕ	SPEED	POWER	WEIGHT	CAT CLASS
Mikwaukee	4210-1	Electric Drill Press	350 rpm	120v/12.5A	62 lbs	130-1220
CS Unitec	MAB 525	2" - 2-1/2"	580 rpm	110v	-	130-1250
CS Unitec	EC080AK	3"	4- speed	110v	-	130-1260





GRINDERS

DEWALT/**D28131**

Versatile tool for a multitude of applications. Great for grinding, polishing, sanding.

- Quick-Change™ Wheel Release allows tool-free wheel removal
- Vibration-reducing side handle increases comfort for extended use applications
- Keyless adjustable guard provides tool-free guard adjustments to increase productivity



DEWALT

MAKE	MODEL	ТҮРЕ	WHEEL DIAMETER	THREAD	AMP RATING	WEIGHT	CAT CLASS
Dewalt	D28131	RGT Angle	4 1/2" - 5"	5/8″	13	6.8 lbs	100-4810

SAWS



MAKITA/5402NA

- Ideal for cutting large and treated lumber
- Low noise level (87dB)
- Blade stabilizer for consistent rotation and superior performance



DEWALT Trakita

DEWALT/DWM120K

- Steel shroud and rubber bumpers
- 5" deep cutting capacity
- Variable speed for specific applications

MAKE	MODEL	ТҮРЕ	BLADE	45° MITER CUT CAPACITY	90° CROSS-CUT CAPACITY	SPEED	AMP RATING	WEIGHT	CAT CLASS
Makita	5402NA	Circular Saw	16-1/4"	4-3/16"	6-3/16"	2,300 rpm	15A	43.5 lbs	100-6530
MAKE	MODEL	ТҮРЕ	MA	X CAPACITY (ROUND)	MAX CAPACITY (RECTANGULAR)	AMI	RATING WEIGHT		CAT CLASS

MAKE	MODEL	ТҮРЕ	MAX CAPACITY (ROUND)	MAX CAPACITY (RECTANGULAR)	AMP RATING	WEIGHT	CAT CLASS
Dewalt	DWM120K	Deep Cut Band Saw	5″	5 x 4-3/4"	10A	15 lbs	100-6710

20



Call 888-777-2700 for rates and reservations

PROCONTRACTOR

HYDRAULIC TORQUING ALLTITE/A DRIVE

HYDRAULIC TOOLS All The Gear You Need.

Whether you're driving fasteners, turning bolts, testing water lines, pumping large volumes of liquids or lifting, pushing, pulling, and holding heavy equipment in place, Herc Rentals' hydraulic tools can be used for a variety of industrial applications efficiently and effectively.

Jack + Cylinders Hydraulic Torquing Tools Hydrostatic Test Pumps Manual Torquing + Accessories

Split Flow Pump Tensioning Equipment

0



hercrentals.com Call 888-777-2700 for rates and reservations.





JACKS + CYLINDERS



POWERTEAM / P159

- Manual dual action pump
- Electric pumps available for high capacity cylinders
- Compatible with all brands of cylinders

MAKE	MODEL	CAPACITY	STROKE	HEIGHT	CAT CLASS
Enerpac	RSM-50	5 Ton	5/8″	4.88″	481-1012
PowerTeam	C55C	5 Ton	5-1/4"	5.25"	481-1018
PowerTeam	C57C	5 Ton	6-3/4"	7.25″	481-1024
Enerpac	RSM-100	10 Ton	1″	1.69″	481-1030
Enerpac	RC-102	10 Ton	2-1/8"	4.78″	481-1036
Enerpac	RC-104	10 Ton	4-1/8"	6.75″	481-1040
Enerpac	RC-106	10 Ton	6-1/8"	9.75″	481-1042
Enerpac	RSM100	10 Ton	7/16″	1.69″	481-1030
Enerpac	RC-108	10 Ton	8"	11.75″	481-1048
Enerpac	RSM100	10 Ton	15/32"	2-9/32"	481-1028
Enerpac	RC256	25 Ton	6.25″	10-3/4″	481-1112
Enerpac	RCH-121	12 Ton	1.63″	4.75″	481-1066
Enerpac	RC156	15 Ton	6"	10.69″	481-1076
Enerpac	RSM-200	20 Ton	7/16" Flat	2.03"	481-1090
Enerpac	RSS202	20 Ton	1-3/4"	2.47"	481-1092
Enerpac	RC-252	25 Ton	2"	6.5″	481-1108



ENERPAC / **RSM-50**

- Hydraulic cylinders available in hundreds of configurations
- Used for lifting, pushing, pulling, and holding
- Compatible with manual or electric pumps

МАКЕ	MODEL	CAPACITY	STROKE	HEIGHT	CAT CLASS
Enerpac	RC-254	25 Ton	4"	6.5″	481-1110
Enerpac	RC-256	25 Ton	6-1/4"	10.25″	481-1112
SPX	C256C	25 Ton	6-5/8″	21″	481-1112
Enerpac	RC-2514	25 Ton	14-1/4"	18.75″	481-1126
Enerpac	RSM-300	30 Ton	1/2"	2.31″	481-1132
Enerpac	RCH-306	30 Ton	6-1/8"	13″	481-1150
Enerpac	RC-504	50 Ton	3.94"	8.94″	481-1169
Enerpac	RSM-500	50 Ton	.63″	2.63"	481-1160
Enerpac	RCS-502	50 Ton	2-1/8"	4.81″	481-1162
Enerpac	RC-506	50 Ton	6-1/4"	11.13″	481-1170
PowerTeam	C556C	55 Ton	6″	11.13″	481-1186
Enerpac	RCS-1002	100 Ton	2″	5.56"	481-1242
Enerpac	RC-1002	100 Ton	2-1/8"	5.56″	481-1238
Enerpac	RC-1006	100 Ton	6-5/8″	14.06″	481-1254
Enerpac	RC-2510	25 Ton	10.25″	14.75″	481-1120
Enerpac	RC-2514	25 Ton	14.25″	18.75″	481-1126



HercRentals[®]

Call 888-777-2700 for rates and reservations

SPLIT FLOW PUMP

Hi-FORCE/HSP34E104

The HSP electric driven, split flow, hydraulic pump is designed to deliver equal volumes of oil from each individual control valve regardless of any variations in the hydraulic pressure.

This technology allows each of the 4 pistons to deliver an equal amount of oil flow per minute regardless of variations in load weight distribution.

- Each valve can be operated independently with use of the electrical pendant
- Maximum working pressure of the HSP pump is 10000 PSI
- Split flow pumps allow for lifting and positioning large, unevenly weighted loads using multiple jacking points in a synchronized, level lift



MAKE	MODEL	RESERVOIR	OIL FLOW PER LINE	MOTOR VOLTAGE	WEIGHT	CAT CLASS
Hi-Force	HSP34E104	55 gallons	36.61″	380/440, 50 or 60Hz	739 lbs	814-1005

HYDROSTATIC TEST PUMPS



RICE/EL1A

- Low volume medium pressure
- Designed for testing sprinkler systems, irrigation lines, pressure vessels, plant process piping, and small diameter water line



RICE/DPH-3B

- Large volume medium pressure
- Recommended for testing water lines up to 24" diameter



RICE/ hp10-B

- High-pressure testing of oil, gas, and steam lines
- Pneumatic driven requiring only 100 psi of air
- Dual pressure gauges for comparison readings

MAKE	MODEL	MAXIMUM PSI	GPM	POWER	INLET	OUTLET	DIMENSIONS (LWH)	WEIGHT	CAT CLASS
Rice	EL1A	500 psi	3 gpm	1 hp Electric Motor, TEFC, 110	3/4"	1/2"	22" x 14" x 14"	76 lbs	125-1210
Rice	DPH-3B	550 psi	11 gpm	6.5 hp Honda Gas	1" hosebarb	1/2"	25" x 21" x 17"	91 lbs	125-1240
Rice	hp10-B	10,000 psi	80 cu in	Compressed air 100 psi	N/A	N/A	26" x 25" x 43"	155 lbs	125-1300



HYDRAULIC TORQUING TOOLS

ALLTITE/A DRIVE

- Hex link that the power head locks into, allowing it to fit onto hex nuts in low profile applications
- Larger reaction area
- A time tested, three-part design
- Consists of the drive pawl, the ratchet and the drive gear
- 10-50 percent faster than other hydraulic wrenches



MAKE	MODEL	DRIVE SIZE	NUT SIZE	BOLT SIZE	CAT CLASS
Alltite	A2-107	3/4"	1-7/16″	7/8"	135-3405
Alltite	A2-110	3/4"	1-5/8″	1″	135-3410
Alltite	A2-113	3/4"	1-13/16″	11/8″	135-3430
Alltite	A2-200	3/4"	2"	11/4″	135-3770
Alltite	A4-113	1"	1-13/16″	11/8″	135-3433
Alltite	A4-206	1"	2-3/8"	11/2"	135-3480
Alltite	A4-209	1"	2-9/16"	1 5/8″	135-3750
Alltite	A4-212	1"	2-3/4"	1 3/4"	135-3510
Alltite	A8-206	1-1/2"	2-3/8"	11/2"	135-3480
Alltite	A8-215	1-1/2"	2-15/16"	1 7/8″	135-3730
Alltite	A8-302	1-1/2"	3-1/8"	2"	135-3470
Alltite	A16-308	1-1/2"	3-1/2"	2-1/4"	135-4000
Alltite	A16-14	1-1/2"	3-7/8"	2-1/2"	135-4010

PNEUMATIC TORQUING TOOLS

TORCUP/RP-1000

The RAPTOR Series Pneumatic Torque Wrench provides torque settings of up to 6,000 Ft/lbs in clockwise and counter clockwise rotation, and it's free joint execution allows for random positioning of the tool.

- Ergonomic pistol grip
- Compact air motor
- Dual operation trigger
- Airflow of 40 to 55 CFMs guarantees optimum performance
- Cast reaction arm The sturdy "non-welded" construction
- provides a safe and strong reaction point.



MAKE	MODEL	DRIVE SIZE	TORQUE RANGE	WEIGHT (W/O ARM)	CAT CLASS
TorcUp	Raptor RP-1000	3/4"	1,000 ft/lbs	12 lbs	135-2755
TorcUp	Raptor RP-3000	1″	3,000 ft/lbs	20 lbs	135-2757
TorcUp	Raptor RP-6000	1-1/2"	6,000 ft/lbs	36 lbs	135-2760





PROTO/6212

- Reaction system: tubular reaction bar
- Gear system: single stage planetary
- Angle of turn protractor: 5 degree increments



WRIGHT/3477

- Ratchet style head
- Misco-adjustable options



ALLTITE/REVOLUTION

- Two-speed high performance pump
- External adjustable pressure regulator
- Can be used for single or double-acting tools

MAKE	MODEL	ТҮРЕ	SIZE	DRIVE	CAT CLASS
Alltite	X4-TD1000	Wrench Multiplier	2,000 ft lbs 1:4 ratio	3.4" (In) 1" (Out)	135-3310
Proto	6212	Wrench Multiplier	1,200 ft lbs 1:6 ratio	1/2" (In) 3/4" (Out)	135-3350
Wright	3477	Manual Torquing Wrench	10-100 ft lbs	3/8"	135-3390
Proto	6020	Manual Torquing Wrench	120-600 ft lbs	3/4"	135-3290
Wright	8447	Manual Torquing Wrench	200-1,000 ft lbs	1"	135-3370
Alltite	Revolution	Electric Hydraulic Pump	67 lbs	N/A	130-1760

NEW TENSIONING EQUIPMENT

Hi-FORCE/STS

The STS imperial bolt tensioner range is designed for topside operation in a wide variety of applications including pipeline flanges, heat exchangers, pressure vessels, compressor covers, boiler feed pumps, anchor bolts and many others.

- Single acting design with manual piston retraction
- Nitrocarburised piston
- Dual quick connect couplings for easy connection
- Interchangeable accessories to cover multiple stud bolt sizes using same tensioner



Hi-Force

MAKE	MODEL	BOLT THREAD RANGE	CAT CLASS
Hi-Force	STS2	11/4 " - 11/2"	135-1140
Hi-Force	STS3	15/8" - 2"	135-1342
Hi-Force	STS4	17/8" - 2"	135-1345







The newly enhanced mobile version of ProControl Telematics works with all mobile devices. It's easy to use and customers can launch it directly from the Herc Rentals App.

- Map my equipment
- Equipment near me
- Directions
- Equipment information



PROCONTRACTOR

LED LIGHT TOWER GENERAC/CUBE + HYPER

LIGHTING All The Gear You Need.

With our cutting edge line up of lighting solutions, Herc Rentals has the gear you need to stay working safely and efficiently night or day.

Our light towers are equipped with ProControl[®] Telematics which allows you to:

- Monitor fuel levels
- Turn equipment on/off
- Track GPS Location



Small Portable Hazardous Location Metal Halide Tow Behinds LED Light Towers Power Connections Metal Halide VS LED Solar LED

hercrentals.com Call 888-777-2700 for rates and reservations.









SMALL PORTABLE



LIND / BEACON970

- As bright as a 500W quartz halogen
- LED chip withstands shocks, vibrations
- IP65 weatherproof rated



LIND / BEACON360 GO*

- 4 hours at 100%, 8 hours at 50%, 25 hours at 15%
- Eliminate extension cords and generators
- 4-5 hour charge time



PROBUILT / WOBBLELIGHT V3

- Self-righting and no hot surfaces
- 36" height for low clearance and highoutput
- 360-degree lighting angle



LIND / BEACON360 BLAZE*

- Replaces a 400W metal halide light
- 25-foot cord, daisy-chain capability
- Three-way rocker switch (100%/off/50%)



LIND / BEACON980 CART W

- 12-foot adjustable mast with winch
- Foam-filled rubber tires
- Instant start-up, stays cool to the touch



POWERMOON / PL600LED

- Glare free 360-degree lighting
- Indoor or outdoor use
- Umbrella style open/close system, no air inflation

*Optional accessories include floor stand, magnets and clamp

MAKE	MODEL	ТҮРЕ	RANGE	LIGHT TYPE	LUMENS	POWER	LIGHTS	CAT CLASS
LIND	BEACON970	Flood	50'	Flood LED	5,000	110v	50W LED	110-1550
LIND	BEACON360 GO	360 Degree	25'	Area LED	6,000	Rechargable battery	45W LED	110-1577
Probuilt	WOBBLELIGHT V3	Floor	35'	Self-righting LED	8,600	120v	80W LED	110-1570
LIND	BEACON360 BLAZE	360 Degree	50'	Area LED	14,000	110v	60W LED	110-1575
LIND	BEACON980-CART-TD-W	Single Head Cart	120'	Flood LED	30,000	110v	200W LED	110-1553
LIND	BEACON980-CART-W	Dual Head Cart	240'	Flood LED	60,000	110v	(2) 200W LED	110-1555
Powermoon	PL600LED	Diffused	30'	Balloon LED	75,000	110v	600W LED	110-1580



HAZARDOUS LOCATION



WOLF SAFETY / A-TL45A

- Powered by compressed air
- Aluminum housing
- Interchangable anti-glare diffusers-color filters

MAKE	MODEL	ТҮРЕ	VOLTAGE	LUMENS	APPROVALS	CAT CLASS
LIND	XP65LED-50P	LED Tubular Inspection Light	120V	1 x 250	cULus Certified for Class I, Division 1, Group D. Class II, Division 1, Group G	110-2043
LIND	TLS80XPLEDRE-LV	Low Voltage String Light 80' LED	12V	8 x 800	cQPSus listed for Class I, Division 1, Groups C & D hazardous locations (CSA and UL standards)	110-2055
LIND	XP162LED-50P	Hand Lamp LED 50' Cord	120V	1 x 800	cULus Certified for Class I, Division 1, Group D. Class II, Division 1, Group G	110-2000
Wolf Safety	A-TL45A	Flood light	Compressed Air	1 x 6000	Class 1 Div 1 Groups A, B, C, D.	110-2040

• Single LED handlamp hazardous location rated

• Plug must be located outside hazardous location

• 50' cord with non-explosion proof plug

LIGHT TOWERS

LIND / TLS-80XPLEDRE-LV

environment

• (8) LED lights on 1 string spaced 10' apart

• 120V input with 12V inline transformer

• Plug and low-voltage transformer must

be located outside hazardous location

5 / ENGINE DRIVEN METAL HALIDE

LIND / XP162LED-50P

environment







GENERAC MOBILE / MLT6SK

- Wider wheel base
- Longer tongue for improved towing
- Largest fuel tank in its class



GENERAC MOBILE / MLT3060K

- 360-degree mast rotation
- 120v and 240v convenience receptacles
- Withstands 65+ mph winds

MAKE	MODEL	ТҮРЕ	MAST HEIGHT	MAST TYPE	GENERATOR	POWER	LIGHTS	RUN TIME	FUEL BURN	WIND SPEED RATING	CAT CLASS
Generac Mobile	MLT6SK	Towable	23'	Vertical	6 kW	Diesel	(4) 1,050W Metal Halide	90 hrs max	.42 gph	65 mph	510-1030
Generac Mobile	MLT3060K	Towable	30'	Horizontal	6 kW	Diesel	(4) 1,050W Metal Halide	64 hrs max	.42 gph	65 mph	510-1035





Modern **Lighting Solutions**

Longer run times, reduced emissions and maximized efficiency. Modern lighting solutions are all about keeping you working safely and effectively night or day.





Dusk to Dawn Sensor

Automatically turns the light tower on or off based on the amount of ambient light detected.



Digital Controller

Maximizes efficiency by enabling a light tower to be automatically turned on or off based on predetermined time parameters.



Daisy Chain

Link multiple light towers in a sequence and power from a single source.

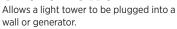


City Silent

designed to be used in sensitive work environments where noise pollution must be kept to a minimum.



Shore Power





4-Way Forklift Pockets

Quick and easy maneuvering and mobility.



110% Contained


Double walled and built in weather proof Containment. No need for pans or basins

PRIMARY CONTAINER SECONDARY CONTAINER DOUBLE WALLED



GENERAC MOBILE / CUBE+ HYPER GENERAC MOBILE / MLT6SMD • Extend run times by 300% • Fuel efficient diesel engine 205 hrs run time • Dusk to dawn operation or 7-day scheduler • Dust to dawn operation or 7-day scheduler • Remote on/off and fuel level monitoring • Qty (17) fit on a 48-foot truck الأأسفاد. $\mathbf{\dot{\mathbf{Y}}}$ 88:88 88:88 CITY**silent**


MAKE	MODEL	ТҮРЕ	MAST HEIGHT	GENERATOR	POWER	LIGHTS	RUN TIME	FUEL BURN	WIND SPEED RATING	CAT CLASS
Generac Mobile	MLT6SMD	Towable	23'	5 kW	Diesel	(4) 296W LED	205 hrs	.20 gph	65 mph	510-1055
Generac Mobile	Cube+ Hyper	Skid	27.5′	6 kW	Diesel	(4) 320W LED	300 hrs	.20 gph	50 mph	510-1160



MAKE	MODEL	ТҮРЕ	MAST HEIGHT	GENERATOR	POWER	LIGHTS	RUN TIME	FUEL BURN	WIND SPEED RATING	CAT CLASS
Generac Mobile	PLT240	Manual Push	16′	N/A	120V/15-20A	(4) 240W LED	Unlimited	0 gph	45 mph	510-1080
Allmand	Night-Lite E-Series	Manual Push	23'	N/A	115V/15A	(4) 320W LED	Unlimited	0 gph	50 mph	510-1082



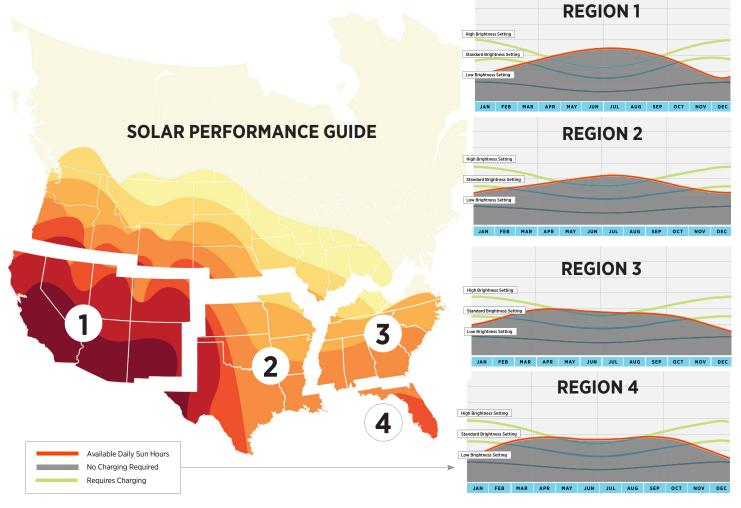
LIGHT TOWERS / ENGINE DRIVEN LED





MAKE	MODEL	ТҮРЕ	MAST HEIGHT	BATTERY CAPACITY	POWER	LIGHTS	RUN TIME	FUEL BURN	WIND SPEED RATING	CAT CLASS
National	LTS160	Towable Solar	20'	660Ahr	1,000W Solar Array or 115v/15-20a	(4) 160W LED	Unlimited	0 gph	60 mph	510-1015
Wanco	WLTS-SM	Towable Solar	20'	400Ahr	600w Solar Array or 120v/20a	(4) 50W LED	Unlimited	0 gph	60 mph	510-1020

* Runtimes may vary based on brightness settings, sun exposure and usage.



Herc Rentals[®]

LIGHTING

LIGHTING PERFORMANCE CHART

With the advances in lighting technology, the new generation of LED light towers will match or beat the brightness of a traditional 1,000-watt metal-halide light tower at a reduced operating cost.

• 50%+ reduction in energy usage/fuel consumption

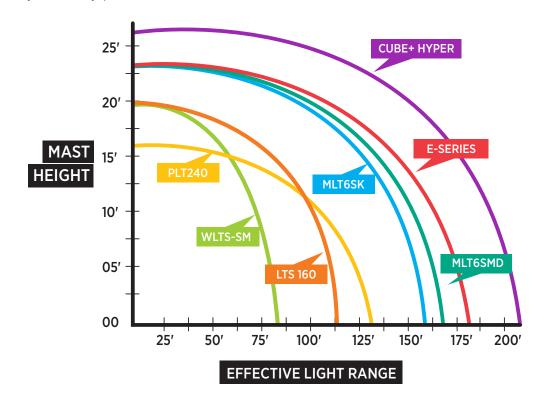
Extend run times up to 300%

Instant on/off

- Reduced heat
- No bulb-changing
- Digital controller for increased efficiency



*10 hour shifts per day x 20 workdays per month



PROCONTRACTOR

PIPE THREADER RIDGID/300 COMPACT

MECHANICAL + ELECTRICAL TRADES

All The Gear You Need.

Feed, slide, pull or crimp cables, bend or thread pipes, add grooves or and do much more with Herc Rentals equipment for mechanical and electrical trades.

- Cable Pulling + Conduit Bending Crimpers Flange Spreaders Fusion Machine
- Pipe Accessories Pipe Beveling Tools Pipe Locators Pipe Stand + Vises
- Pipe Threading Rollers Sheaves Strut Shear

RIDGID



hercrentals.com Call 888-777-2700 for rates and reservations.





PIPE THREADING

RIGID/**700**

- Heavy-duty hand-held power drive
- Designed for RIDGID* model 12-R die heads
- Lightweight cast aluminum



RIDGID/300 COMPACT

- Self-contained oil system with adjustable flow control
- Lightweight, portable design
- Versatility for threading and grooving



RIDGID/1224 PIPE THREADER

- Two Die Heads (1) 1/4-2" universal die head;
- (1) 2-1/2-4" in receding die head

MAKE	MODEL	ТҮРЕ	PIPE CAPACITY	POWER REQUIREMENTS	WEIGHT	CAT CLASS
Ridgid	535	Threading machine	1/2" - 2"	115v 15A	260 lbs	125-2300
Ridgid	1224 Pipe	Threading Machine	1/2 - 4"	120v 15A	509 lbs	125-2310
Ridgid	700	Handheld threader	1/2 - 2"	115v	25 lbs	125-2320
Ridgid	141	Receding Geared	2-1/2 - 4"	Requires 700, 300 PD or 535 to operate	93 lbs	125-2340
Ridgid	161	Receding Geared	4 - 6"	Requires 700, 300 PD or 535 to operate	158 lbs	125-2350
Ridgid	300 Compact	Compact	1/2 - 2"	115v 15A	160 lbs	125-2360

PIPE GROOVER

RIGID/918

The RIDGID Model 918 Hydraulic Roll Groover forms consistent grooves in steel, copper and plastic pipe up to 12" O.D.

- Compact lightweight design allows for easy transport.
- Extensive grooving capacity for a wide range of applications.
- Rugged, durable housing enables unit to withstand harsh use.
- Two-stage pump plus 15 ton ram permit quick and smooth operation.
- Specifically designed groove and drive rolls product consistent, accurate grooves throughout the capacity range.



MAKE	MODEL	ТҮРЕ	POWER REQUIREMENTS TO RUN	WEIGHT	CAT CLASS
Ridgid	918	Pipe Groover	Rigid 535/300/1224	75 lbs	125-2570

RIDGID

RIDGID

Rio




PIPE BEVELING TOOLS





RIGID/**500**

- Set-up and bevel 10" diameter schedule 40 pipe in 45 seconds
- Patent-pending clamp system firmly secures tool to the pipe
- Adjustable land width from 0" to 3/16" to fit welders' requirements



H&M/NO-1

- Durable, lightweight, hard-anodized aluminum for easy transportation
- Cutting and beveling 2" to 36" pipe precisely, quickly and economically, even under the toughest conditions

MAKE	MODEL	CAPCITY	PIPE WALL (MIN)	PLATE THICKNESS (MAX)	LAND WIDTH	DIMENSIONS (LWH)	CAT CLASS
Rigid	500	4" Pipe / Flat Plate	0.188″	0.50"	0" - 3/16" (1/32" increments)	15.8" x 11.5" x 13.3"	125-2230

МАКЕ	MODEL	PIPE OD	CAT CLASS
H&M	NO-0	2" - 4"	125-2160
H&M	NO-1	3" - 8"	125-2170
H&M	N0-2	6" - 12"	125-2180
H&M	NO-3	12" - 20"	125-2190
H&M	N0-4	20" - 26"	125-2200
H&M	NO-30	30" - 36"	125-2220





FLANGE WIZARD/53025M

- Establish and mark a centerline at any angle
- Use it as a protractor level
- Remove and use the hardened center punch for other marking jobs



SUMNER/782699

- Enables one man to lift 2,000 lbs
- Carries up to 20" diameter pipe, tool boxes, fittings and valves
- Fits through 35" openings

MAKE	MODEL	ТҮРЕ	WEIGHT	CAT CLASS
Flange Wizard	53025M	Pipe Finder	6 lbs	911-5262
Sumner	782699	Grasshopper	165 lbs	912-1510



PIPE STAND + VISES

Multiple head options allow for pipe to be positioned exactly for specific operation like cutting, welding or threading.

MAKE	MODEL	ТҮРЕ	CAPACITY	CAT CLASS
Rigid	460	Tripod chain vise	1/8" - 6"	912-1520
Sumner	780395	Jack w/V-Head	3,500 lbs	912-1500

CRIMPERS

GREENLEE/EK1240L11

Equipped with Bluetooth™ Communication enabled via the Greenlee Gator Eye app. Features LED display screen communicating pressure and battery levels as well as tool diagnostics with real-time tool feedback.

- One trigger controls all tool functions
- Crimping head rotates 350°
- 18V lithium ion (Li-ion) battery provides 70% more cycles per charge and faster cycle times
- Intelligent Crimping System Technology includes a pressure sensor that monitors the crimping force of each crimp and provides the operator a visual and audible alert if the force is belows specifications



MAKE	MODEL	ТҮРЕ	CRIMPING FORCE	POWER	WIRE SIZE	WEIGHT	CAT CLASS
Greenlee	Ek1240111	Crimper	12 Tons	120V Charger/Two 4.0Ah Batteries	8 AWG - 750 Kcmil (copper & aluminum)	15 lbs	130-1950



G GREENLEE.

CABLE-PULLING + CONDUIT BENDING





GREENLEE/UT10 PULLER

- 10,000 lb. pulling force
- 7/8" double braid poly composite
- Rope required



GREENLEE/6810 CABLE FEEDER

- Feeds cable at variable speeds
- Cable ranging in size up to 3.5" (88.9 mm)
- Sets up easily and can be operated by one person



GREENLEE/851 PVC BENDER

- Heavy-duty, insulated metal walls and coverFull-length door for easy loading and
- unloading



GREENLEE/881CT CONDUIT BENDER

- One bender to bend EMT, IMC and Rigid Conduit up to 4"
- One-Shot 90 degree bends

38

• Optional 881-MBT Mobile Bending Cart



GREENLEE/555 CLASSIC BENDER

- Capable of bending IMC, Ridgid, EMT, and 40
- Mil PVC Coated Conduit
- Simple relay controls for easy field repairs compact handle design



GREENLEE/854DX

- 1 shoe bends 1/2" to 2" EMT, IMC and Rigid conduit
- Simple switching between vertical and horizontal
- Absolute encoder stops bending at precise angle

MAKE	MODEL	ТҮРЕ	CAPACITY	POWER	WEIGHT	CAT CLASS
Greenlee	G6	Cable Puller	6,000 lbs	120v	252 lbs	480-4130
Greenlee	UT10 Puller	Cable Puller	10,000 lbs Max Max Pulling Force	120v	84 lbs	480-4150
Greenlee	6810 Cable Feeder	Electric Cable Feeder	25,000 lbs	115v	280 lbs	480-4155
Greenlee	851 PVC Bender	Electric PVC Bender	1/2 - 4 in PVC All Schedules Pipe	120v	53 lbs	125-1997
Greenlee	555 Classic	Electric Conduit Bender	1/2 - 2 in EMT/IMC/Ridgid/40Mil PVC Coated Conduit	120v	260 lbs	125-2000
Greenlee	881CTE980	Hydraulic Conduit Bender	2-1/2 - 4 in EMT, IMC and Rigid Shoe Groups	Electric Hyd Pump (120v)	999 lbs	125-2010
Greenlee	854 DX	Electric Conduit Bender	1/2 - 2 in EMT/IMC/Ridgid	120v	550 lbs	125-2020



SHEAVES







GREENLEE/8012

- Use UT8, UT5, 6001, UT4 and UT2 cable pullers
- Strong, welded steel frames
- Forged steel closure type hooks with 1" opening



GREENLEE/6036

- Adjustable center sheave for 19-1/2" or 36" radius
- Aluminum frames for lightweight
- Steel yoke is pinned for easy removal



GREENLEE/000

- Welded steel frame with a series of sheaves
- Yokes with cast steel hooks with a 1" opening
- 5" wide aluminum alloy sheaves

MAKE	MODEL	ТҮРЕ	CAPACITY	WEIGHT	CAT CLASS
Greenlee	650	6" Hook	4,000 lbs	8.8 lbs	911-3325
Greenlee	8012	12" Hook	8,000 lbs	28 lbs	930-2076
Greenlee	8018	18" Hook	8,000 lbs	2,100 lbs	930-2076
Greenlee	8024	24" Hook	8,000 lbs	16,000 lbs	480-1340
Greenlee	639	Twin Yoke	4,000 lbs	1,000 lbs	930-2236
Greenlee	6036	Triple	6,500 lbs	28 lbs	912-3248
Greenlee	4036	8 Wheel	4,000 lbs	60 lbs	912-3232
Greenlee	4048	10 Wheel	4,000 lbs	83 lbs	912-3234
Greenlee	658	Tray	N/A	11 lbs	912-3246

ROLLERS



GREENLEE/2018S

- Use UT8, UT5, 6001, UT4 and UT2 cable pullers
- Strong, welded steel frames
- Forged steel closure type hooks with 1" opening



GREENLEE/2036R

- Steel ball bearing rollers and less friction
- Steel welded frame
- Adjustment slots and universal mounting brackets



GREENLEE.

GREENLEE/2024S

- Steel ball bearing rollers and less friction
- Steel welded frame
- Adjustment slots and mounting brackets

MAKE	MODEL	ТҮРЕ	WEIGHT	CAT CLASS
Greenlee	2018S	Straight	8 lbs	912-3200
Greenlee	2024S	Straight	10 lbs	912-3202
Greenlee	2030S	Straight	13 lbs	912-3204
Greenlee	2036S	Straight	15 lbs	912-3206
Greenlee	2018R	Radius	8 lbs	912-3210
Greenlee	2024R	Radius	12 lbs	912-3212
Greenlee	2030R	Radius	13 lbs	912-3214
Greenlee	2036R	Radius	41 lbs	912-3216
Greenlee	20249R	Right Angle	41 lbs	912-3220

STRUT SHEAR KIT





Shear 30T // Maximize Productivity and Safety – From Preparation to Jobsite.

The Shear 30T was created to provide an effective and efficient solution to shearing strut and threaded rod. Mounted on a mobile work station, the Shear 30T eliminates the slow, costly repercussions of cutting with alternative methods. The strut shear kit is hydraulically powered and uses strong interchangeable dies to produce burrless, precise cuts every time.



 Material Rest - Keeps material perpendicular for clean cuts and extended die life

G GREENLEE.

- Hydraulic Hose Through-Hole Safely contains hydraulic hose from the pump to the ram
- Powerful 30-Ton Hydraulic Ram Easily and quickly shears through tough material
- Hydraulically Powered Use with Greenlee 980 electric pump or EHP700L11 battery-powered pump
- Laser-Marked Measuring System -Accurately shear each piece to precise length with movable arm and measuring stop
- **Die Grooves** Ensures the dies are inserted correctly every time
- Quick Die Change System Easily swap out dies with no tools or loose parts
- Automatic Retraction Retaining spring arm brings back dies into starting position for next cut

MAKE	MODEL	ТҮРЕ	OPERATING FORCE	CAT CLASS
Greenlee	Shear 30T	Strut & Threaded Rod Hydraulic Shearing Kit	30 Tons	130-1470







McELROY/ROLLING 28

Rolling 28 fuses HDPE pipes from 2 inch to 8 inch. Fusion machine is offered with either low or high force cylinders, and have a fuse pressure of up to 1,500 psi.

- Removable 3 or 4-jaw carriage for in ditch use
- · Wheeled chassis allows easy maneuvering on the job site
- Hydraulic facer for facing the heaviest wall pipe with ease
- Serrated jaws & inserts keep pipe from slipping during fusion



MAKE	MODEL	CAPACITY	FORCE	INPUT VOLTAGE	DIMENSIONS (LWH)	WEIGHT	CAT CLASS
McElroy	A860805	2" - 8"	High Cylinder	120V, 60Hz / 1 Phase	65.5" x 38" x 49.5"	575 lbs	821-3020





A compact, lightweight, highly reliable and rugged fusion machine. The Pit bull fuses 1 inch to 4 inch pipe.

- Semi-automatic locking cam
- Thurst-bearing equipped clamp knobs, to minimize torque required to clamp and round the pipe
- Reversible jaws, clamp knobs, levers and facer allow operator to fuse from either side of the machine

MAKE	MODEL	CAPACITY	INPUT VOLTAGE	DIMENSIONS (LWH)	WEIGHT	CAT CLASS
McElroy	A430101	1" - 4"	100V - 120V, 50/60Hz / 1 Phase	15.5" x 16.5" x 16"	35 lbs	820-3015



FLANGE SPREADERS



	0.0	1.		
	ENERPAC.	٤		
d				
	Distance S			
NET				
			20	

ENERPAC/FS-56

- Lightweight, ergonomic design for ease of use
- Adjustable jaw widths from 2.75" 6.10" for a wide range of applications
- Single-acting, spring return RC Series cylinders for fast trouble free operation



ENERPAC/WR-5

- Single-acting, spring return
- For use in very confined work areas

MAKE	MODEL	CAPACITY	MAX SPREAD	CYLINDER	CAT CLASS
Enerpac	WR-15	1 Ton	11.5″	2.2"	125-2400
Enerpac	FS-56	5 Ton	6.10"	1.5″	125-2410
Enerpac	WR-5	1 Ton	3.7"	1.00″	125-2420
Enerpac	FS-109	10 Ton	3-3/4"	4.05"	125-2440
Enerpac	FSH-14	14 Ton	3-1/16"	N/A	125-2450
Prytech	PHD0535	15 Ton	5-1/2" - 8.5"	N/A	125-2460

HYDRAULIC FLANGE SPREADERS



GEARENCH/P95-2410

- Lightweight, easy-to-use, durable, and delivers an incredible amount of force
- Simply insert the toes and turn the ratchet handle



GEARENCH/PHD0535

• Extremely easy to use, and durable • Capable of delivering an incredible amount of force



EQUALIZER/SW14.5TI

- Minimum access gap of 0.25"
- Easy to use and durable
- · Recommended that tools are used in pairs giving: 2 x 14.5 T = 29 T

MAKE	MODEL	RANGE	CAPACITY	HEIGHT	WEIGHT	CAT CLASS
Gearench	P95-2410	1/16" - 5-1/4"	10,000 lbs	11.4″	11 lbs	125-2410
Wright	9460	3/4" - 20"	125-300 lbs	N/A	13 lbs	912-5254
Wright	9461	12" - 48"	125-300 lbs	N/A	45 lbs	912-5255

MAKE	MODEL	SPREADING FORCE	CAPACITY	WEIGHT	CAT CLASS
Equalizer	SW14.5TI	10,000 PSI (700 bar)	14.5 Tons	19.8 lbs	125-2450

Herc Rentals[®]

HERC[+]

You always want the best for your business, we believe you deserve even better. That's why we've created a partnership program that will earn us your business and make Herc Rentals your indispensable partner of choice.

The best team, better The best gear, better The best service, better

For more information contact TheBestBetter@HercRentals.com to begin your Herc Plus partnership



PROCONTRACTOR

CHAIN HOIST HARRINGTON/CB20

RIGGING All The Gear You Need.

Call on ProResources to conquer your heavy-lifting needs.

Our hoists, hand trucks, dollies and lifts are durable, easy to maneuver and place heavy, oversized items safely and easily.

Chain Falls Ergonomic Arm EksoZeroG Quick Reference

Hand Truck + Dollies Material Contractor Lifts Pushed & Geared Trolleys



hercrentals.com Call 888-777-2700 for rates and reservations.





CHAIN HOISTS

HARRINGTON

- Capacities half-ton through 100 ton
- All-steel construction for extreme durability
- Low headroom and lightweight design for ease of use
- Slip clutch prevents lifting damaging loads beyond rated capacity
- Limited number of parts simplifies and reduces maintenance

00000000000000000000000000000000000000	

MAKE	MODEL	HEADROOM	DIAMETER	LOAD	CAT CLASS
Harrington	CB005	11.2″	5" x 1"	1/2 Ton	480-2120
Harrington	CB010	12" Hook	6.3" x 1"	1 Ton	480-2220
Harrington	CB015	18" Hook	7.1″ x 1″	1-1/2 Ton	480-2240
Harrington	CB020	24" Hook	8" x 1"	2 Ton	480-2320
Harrington	CB030	Triple	7.1" x 2"	3 Ton	480-2400
Harrington	CB050	23.6"	9 x 2	5 Ton	480-2500
Harrington	CB05020	23.6″	9 x 2	5 Ton	480-2540
Harrington	CB080	21.3"	10 x 2	6 Ton	480-2580
Harrington	CB100	29.9″	9 x 4	10 Ton	480-2620

AIR HOISTS

The highest quality materials, coupled with six generations of experience result in a product that is second-to-none. The power hoist is available with rope or push-button control.

The rugged construction and minimum headroom create a small and handy package relative to its capacity.

	MAKE	MODEL	PSI	# OF CHAIN STRANDS	CFM	CAPACITY	CAT CLASS
210	JD Neuhaus	PROFI 1TI	65-85	1	24.7 / 42.4	1 Ton	480-2175
	JD Neuhaus	PROFI 2TI	65-85	2	24.7 / 42.4	2 Ton	480-2295
¢ P	JD Neuhaus	PROFI 3TI	65-85	1	70.7 / 141.3	3.2 Ton	480-2395
	JD Neuhaus	PROFI 6TI	65-85	2	70.7 / 141.3	6.3 Ton	480-2575
3	JD Neuhaus	PROFI 10TI	65-85	2	70.7 / 141.3	10 Ton	480-2615

LEVER HOISTS

Lever hoists combine easy operation with a compact, low headroom design that easily handles real-world demands.

Rated the number 1 selling lever hoist in the U.S., these hoists can be used horizontally, vertically, inverted or at any other load angle and have the strength to get the job done.

- Capacities 3/4 Ton through 9 Ton
- Compact design makes it a perfect fit for use in tight quarters
- Steel body is more durable yet lighter in weight than die cast aluminum models
- Revolutionary freewheeling offers one handed operation
- 360 degree handle rotation and pivot & swivel top hook for easy rigging



MAKE	MODEL	HEADROOM	LOAD	CAT CLASS
Harrington	LB008-SC-10	11″	3/4 Ton	480-1610
Harrington	LB008-SC-20	11″	3/4 Ton	480-1640
Harrington	LB010-SC-10	11.8″	1 Ton	480-1880
Harrington	LB010-SC-20	11.8″	1 Ton	480-1700
Harrington	LB015-SC-10	11.8″	1-1/2 Ton	480-1710
Harrington	LB015-SC-20	13.8″	1-1/2 Ton	480-1740
Harrington	LB020-SC-10	14.8″	2 Tons	480-1770
Harrington	LB020-SC-20	14.8″	2 Tons	480-1780
Harrington	LB028-SC-10	14.8"	2-3/4 Ton	480-1805
Harrington	LB028-SC-20	14.8"	2-3/4 Ton	480-1810
Harrington	LB030-SC-10	15.6″	3 Ton	480-1815
Harrington	LB030-SC-20	15.6″	3 Ton	480-1860
Harrington	LB060-SC-10	21.3"	6 Ton	480-1880
Harrington	LB060-SC-20	21.3"	6 Ton	480-1990
Harrington	LB090-SC-10	26.8″	9 Ton	480-1905
Harrington	LB090-SC-20	26.8″	9 Ton	480-1910



ELECTRIC HOISTS

RIGGING

Electric chain hoists are built for extreme duty applications that require single phase power.

- 60 minute, H4 rated, fan cooled motor for the most demanding applications
- Pull-rotor electric brake is selfadjusting and virtually maintenance-free
- Ability to accommodate very long lifts
- Compact, low headroom design
- Completely sealed body suitable for harsh indoor or outdoor environments



MAKE	MODEL	CHAIN LENGTH	LOAD	POWER	CAT CLASS
Harrington	SNER010S-4	40'	1 Ton	120 v	480-3314
Harrington	SNER010S-5	50'	1 Ton	120 v	480-3316
Harrington	SNER010S-6	60'	1 Ton	120 v	480-3318
Harrington	SNER020L-4	40'	2 Ton	120 v	480-3329
Harrington	SNER020L-5	50'	2 Ton	120 v	480-3331
Harrington	SNER020L-6	60'	2 Ton	120 v	480-3333

PUSH AND GEARED TROLLEYS

Push and geared trolleys help you maneuver easily on your most demanding lifting operations.

They feature specially designed contoured wheels that ensure reliable tracking, and their sealed ball bearings avoid maintenance hassles and provide smooth operation.

- Get sure trolley tracking with specially designed contoured wheels that fit both tapered and flat-flange beams
- Maintenance-free, sealed precision ball bearings are lubed-for-life and offer smooth movement, with low friction and long life
- Get strength and rigidity from a lightweight, compact design
- Easily adjust trolley to fit a wide variety of beam flange widths
- Load equalizing suspension distributes the load to all wheels
- Wide standard flange ranges reduce the need for optional extended shaft kits
- Match the needs of the job with a variety of trolley hoist suspenders

HARRINGTON/MANUAL PUSH TROLLEY

MAKE	MODEL	FLANGE WIDTH (ADJUSTABILITY)	MIN. RADIUS FOR CURVE	LOAD	CAT CLASS
Harrington	PTF2030	3.23" - 6.02"	25.6"	3 Ton	480-3240
Harrington	PTF2050	4.92" - 7.02"	78.7"	5 Ton	480-3260
Harrington	PT100	5.50 - 8.66"	118.1″	10 Ton	480-3280

HARRINGTON/CHAIN DRIVEN GEARED TROLLEY

K						
257	МАКЕ	MODEL	FLANGE WIDTH (ADJUSTABILITY)	MIN. RADIUS FOR CURVE	LOAD	CAT CLASS
19-	Harrington	GTF2050	3.23" - 6.02"	78.7"	5 Ton	480-3265
6	Harrington	GT100	4.92" - 7.02"	118.1″	10 Ton	480-3285
X	lanigton	000	1.52 7.52			.00 0200



HARRINGTON

HAND TRUCKS + DOLLIES



HILMAN/KRS-8-4S

- 16,000 lb load capacity
- (4) Swivel-Pad top rollers
- Kit includes (2) 36" handles



GRAINGER/29AK53

- 5,000 lb load capacity
- Steel construction with 5" poly on steel wheels

SUMMER MAKINE

• Noseplate features 1/2" thick beveled edge

MAKE	MODEL	ТҮРЕ	VOLUME CAPACITY	LOAD CAPACITY	DIMENSIONS (LWH)	WEIGHT	CAT CLASS
Hilman	KRS-8-4S	Roller Set	N/A	16,000 lbs	6-1/2" x 4-1/8"	85 lbs	480-1340
Grainger	29AK53	Pry-Lever Dolly	N/A	5,000 lbs	60" 10.5" x 5"	43 lbs	911-3325

MATERIAL + CONTRACTOR LIFTS



EME/**4400T**

- Can be moved safely while under load
- All aluminum construction
- Various beam lengths available



SKARNES/M-4-6

- Practical method of moving bulky and hard-tohandle loads
- Polyurethane casters
- Use two lifts and side straps for oversize loads

MAKE	MODEL	ТҮРЕ	LOAD CAPACITY	BEAM LENGTH	LEG SPAN	DIMENSIONS (L X W X MIN/MAX HEIGHT TO LIFT RING)	WEIGHT	CAT CLASS
EME	4400T	Gantry Crane	4,400 lbs	15 ft	67 in	180" x 61" x 113.5"/153.5"	355 lbs	480-3065
EME	4400M	Gantry Crane	4,400 lbs	8 ft	48 in	96" x 61" x 81.5"/111.5"	240 lbs	480-3065
EME	6600R	Gantry Crane	9,900 lbs	15 ft	70 in	180" x 72" x 106"/162"	575 lbs	480-3080
EME	11000R	Gantry Crane	16,500 lbs	15 ft	70 in	180" x 73" x 105.5"/153.5"	725 lbs	480-3100

MAKE	MODEL	ТҮРЕ	LOAD CAPACITY	MAX HEIGHT	POWER TYPE	DIMENSIONS (LWH)	WEIGHT	CAT CLASS
Skarnes	M-4-6	Rol-A-Lift	4,000 lbs / 6,000 lbs	12" / 6"	Hydraulic Jack	10" x 23" x 44"	340 lbs/pair	480-1080



ekso BIONICS

EKSO/ZERO G ARM


EksoZeroG helps ease the physical burden on construction and demolition workers.

The EksoZeroG is a product that attaches to an aerial lift or scaffolding and uses two spring-arms to counterbalance the weight of heavy tools.

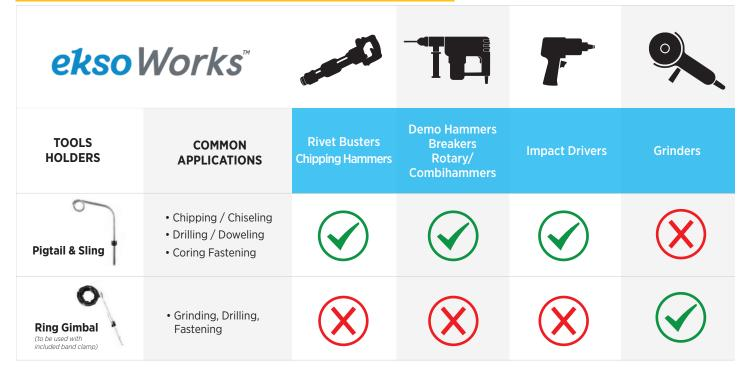
- Avoid injury using tools that feel weightless
- Maintain full, active crews and increase productivity
- Keep workers safe



MAKE	MODEL	PAYLOAD SUPPORTED	COMPATIBILITY	WEIGHT	CAT CLASS
EKSO	Zero G Arm	Up to 36.0 lb (Including tool holder)	Fits most AWPs*	34.8 lbs	415-1050



EksoZeroG TOOL HOLDER AND TOOL MATCHES*



AERIAL WORK PLATFORM (AWP) MODELS APPROVED FOR USE WITH EKSOZEROG*

SKY ACK simply reliable	mec		JLG					
SCISSORS	SCISSORS	BOOMS	BOOMS					
ROUGH TERRAIN	COMPACT ELECTRIC	ARTICULATING	TELESCOPIC					
Model SJ8841 RT	Model 1330SE	Model 450AJ	Model 400S					
		Model 600AJ	Model 460SJ					
		Model 800AJ	Model 600S					
		Model 1250AJP	Model 660SJ					
	Model 860SJ							
* Ignoring these tool holder and aerial work pl	Model 1500SJ							
product. Ekso Bionics, Inc. does not accept any responsibility for such injury or damage. Model 1850SJ								

HercRentals[®] 49

PROSOLUTIONS

STORAGE CONTAINER 20 FOOT

STORAGE + JOB TRAILERS

All The Gear You Need.

Organized and safe job sites are critical to success. Herc can help drive your success by providing storage, surveillance and more. Check out all the storage solutions Herc Rentals can offer you today.

Mobile Tool Trailer Storage Containers



hercrentals.com Call 888-777-2700 for rates and reservations.





STORAGE CONTAINERS



20 FOOT CONTAINER

- Steel storage container with wood floors
- Lock box cover to deter theft
- Door handles at 36" for opening and closing doors at comfortable level
- 4 air vents for improved air circulation and prevents moisture buildup inside container



40 FOOT CONTAINER

- Steel storage container with wood floors
- Doors on each side of container for ease of access
- Lock box cover to deter theft
- Double door design for flexibility to install dividing wall for office space with separate entrance





MODEL	EXTERNAL DIMENSIONS (LWH)	EMPTY WEIGHT	CAT CLASS
20 FT	20' x 8' x 8' 6"	4,800 lbs	610-2810
40 FT	40' x 8' x 8' 6"	8,400 lbs	610-2845



MOBILE TOOL ROOM

ATC/QUEST

Provides an easy and functional way to manage numerous tools on location. Allow Herc Rentals professionals to assist you in our tool management system for your next project.

- Mobile Tool Rooms (MTR) are stocked with customer required tools and supplies for projects
- Delivered to the jobsite, MTR can be managed by a Herc or customer employee
- MTR is ideally for large projects




MAKE	MODEL	GVWR	CAPACITY	DIMENSIONS	CAT CLASS
ATC	QUEST	25,000	14,000	8.5' x 44'	610-2580

SCAN-IN AND SCAN-OUT FUNCTIONALITY

- Barcodes Mean Less Wait Time Scan your ID, scan the tool and go!
- Real Time Reporting See what equipment is on rent or been
 returned
- Experienced Personnel Fully trained and safety certified Herc staff
- **Safe Equipment -** Equipment serviced & inspected by trained technicians
- Cost Saving Solutions Ability to minimize lost tool thru scanner tracking system





KITTING + PACKAGING

Herc Rentals offers custom kitting for your project. The kits can be for smaller individual employee kits in portable boxes through complete containerized project kits.

Herc Rentals[®]



- Convenience
- Tools on site
- Less down time
- Reduction of oversight







- Organize
- Protect
- Secure your tool investment



PROCONTRACTOR

MILLER/XMT 350 FIELD PRO

WELDER



Whatever the size of your operation or job at hand, Herc Rentals has the range of welding equipment to get it done.

Our welding equipment is lightweight, durable and always delivers superior performance.

Plasma Cutters Welders

Welding Solutions Welding Quick Reference



hercrentals.com Call 888-777-2700 for rates and reservations.





PLASMA CUTTERS



HYPERTHERM/POWERMAX 30 AIR

- Built in air compressor
- 120V or 240V single phase input power
- Includes 15-foot cable and torch



HYPERTHERM/POWERMAX 65

- Requires clean, dry, oil-free compressed air or nitrogen
- Single phase or three phase input power
- Includes 10-foot cable and torch



HYPERTHERM/POWERMAX 125

- Requires clean, dry, oil-free compressed air or nitrogen
- Three phase input power
- Includes 10-foot cable and torch

MAKE	MODEL	INPUT POWER	DUTY CYCLE	CAPACITY	WEIGHT	CAT CLASS
Hypertherm	POWERMAX 30 AIR	120-240V 1PH, 29-15 A	20% 120V, 35% 240V	3/8 in Production, 5/8 in Severance	30 lbs	550-3015
Hypertherm	POWERMAX 65	200/208/240/480 V, 1PH 52/50/44/22 A 200/208/240/480/600 V, 3PH 32/31/27/13/13 A	40% @ 65A 200-208V, 50% @ 65A 230-600V, 100% @ 46A 230-600V	3/4 in Production, 1-1/14 in Severance	64 lbs	550-3030
Hypertherm	POWERMAX 125	480/600 V, 3PH 31/24 A	100% @ 125 A	1-3/4 in Production, 2-1/4 in Severance	108 lbs	550-3060



ENGINE DRIVEN WELDERS





MULTIQUIP/GAW180HEA

- Ideal for remote area service applications
- Honda GX340 gasoline engine
- GFCI protection



MILLER/BOBCAT 250 GAS

- Great for stick and Flux-Cored welding
- Running gear for portability on the job site
- Available in gas and liquid propane



Miller.

MILLER/TRAILBLAZER 325D

- Wide amp output for Stick and Flux-Core
- Automatically adjusts engine speed to meet actual welding requirements
- Highway trailer mounted



SKID MOUNT OPTION AVAILABLE

MILLER/BIG BLUE 400 PRO

- Simple to set controls
- Ideal for heavy industrial applications
- Highway trailer mounted

FUME EXTRACTOR

MILLER/FILTAIR 130

- Welding fume extractor w/ 8 foot hose
- Flexible funnel magnetic nozzle
- Captures small weld fume particles

MAKE	MODEL	FUEL	PROCESSES	RATED OUTPUT @ DUTY CYCLE %	GENERATOR OUTPUT (PEAK)	WEIGHT (WITH RUNNIN	G GEAR)	CAT CLASS
MULTIQUIP	GAW180HEA	Gas	STICK; FLUX CORED	180A / 27 VDC @ 50% 3,000		246 lbs		550-1540
MILLER	BOBCAT 250 GAS	Gas	STICK; FLUX CORED; DC TIG; MIG	225A / 25 VDC @ 100%	5A / 25 VDC @ 100% 11,000 watts		601 lbs	
MILLER	BOBCAT 250 LP	LP	STICK; FLUX CORED; DC TIG; MIG	225A / 25 VDC @ 100% 11,000 watts		635 lbs		550-1760
MILLER	TRAILBLAZER 325D	Diesel	STICK; FLUX CORED; DC TIG; MIG; CAC-A	320A /33 VDC @ 100%	12,000 watts	801 lbs		550-1850
MILLER	BIG BLUE 400 PRO	Diesel	STICK; FLUX CORED; DC TIG;MIG; CAC-A	400A / 24 VDC @ 100%	12,000 watts	1,130 lbs		550-1870
MAKE M	ODEL	INPUT POWE	R PROCESSES	RATED OUTPUT	DIN	IENSIONS (LWH)	WEIGHT	CAT CLASS
		120B	Fume Extractor	132 cfm		x 12" x 23"	46 lbs	550-1400





Call 888-777-2700 for rates and reservations

WELDERS / ELECTRIC





MILLER/CST-280

- Input power 220/230/240/460V
- Same Inverter used with AWP welding capable generators

Available as: Single unit, 4-Pack, 8-Pack



MILLER/XMT 350 FIELD PRO

- Auto adjusts to supplied input
- power 208-575V 1PH or 3PHLoaded with operator productivity features

Available as: Single unit, 4-Pack, 6-Pack



MILLER/MILLERMATIC 141

- Input power 120V 20 A
- Wire feed capabilities with .030-.035 Fluxcored wire or .024-.030 solid wire
- Lightweight for hard to access work sites

Available as: Single unit

MAKE	MODEL	INPUT POWER	PROCESSES	RATED OUTPUT @ DUTY CYCLE %	WEIGHT	CAT CLASS
MILLER	CST-280	220/230/240/460V	Stick; DC TIG	250A / 31.2 VDC @ 35%	41 lbs	550-1280
MILLER	XMT-350 FIELD PRO	208-575V, 1PH OR 3PH	Stick; TIG; MIG; Flux-cored; Arc Gouging	350A / 34 VDC @ 60%	100 lbs	550-1300
MILLER	MILLERMATIC 141	120V/ 20A	MIG; Flux-cored	40A / 16 VDC @ 40%	51 lbs	550-1950

MULTI OPERATOR RACKS



WELDING SOLUTION

MA

	CST-280 DCA70SS							
AKE	MODEL	INPUT POWER TO RACK	KVA	ĸw	DIMENSIONS (LWH)	WEIGHT	CAT-CLASS	
iller	CST-280 4-Pack Rack	220-230/460-575 VAC, 50/60 Hz, 3-Phase	58.4	40.8	27" x 26" x 51"	355 lbs	912-4654	
					DRY WET	ΤΟΤΔΙ	EUEL EUE	EL CONSUMPTION

Miller	CST-280 4-Pack	Rack	220-230/46	0-575 VAC, 50/60 Hz, 3-Pha	ase 58.4	40.8	27" x 26" x	: 51″	355 lbs	912-4654	1		
MAKE	MODEL	TIER	STYLE	KW PRIME (STANDBY)	DIMENSIO	NS (LWH)	DRY WEIGHT	WET WEIGHT	TOTAL CAPA	. FUEL CITY	FUEL CONSUMPTION (FULL LOAD)	RUNTIME	CAT-CLASS
MultiQuip	DCA70SSIU4F	4F	Trailer	56 (62)	166" x 72" :	(85″	4,420 lbs	5,300 lbs	103 ga	I	4.40 GPH	23 hrs	501-1055

CST-280 8-PACK RACK + DCA125SSIU4F





-

MAKE	MODEL		INPUT POW	ER TO RACK	KVA	ĸw	DIMENSIO	NS (LWH)	WEIGHT	CAT-CLA	ss	1.	
Miller	CST-280 8-Pack	Rack	220-230/460	0-575 VAC, 50/60 Hz, 3-Pha	se 116.8	81.6	27" x 46" x	51″	640 lbs	912-4658	3		
MAKE	MODEL	TIER	STYLE	KW PRIME (STANDBY)	DIMENSION	IS	DRY WEIGHT	WET WEIGHT	TOTA CAPA	L FUEL CTIY	FUEL CONSUMPTION (FULL LOAD)	RUNTIME	CAT-CLASS
MultiQuip	DCA125SSIU4F	4F	Skid	100 (110)	138″ x 56″ x	96″	6,065 lbs	7,475 lbs	169 ga	al	7.11 GPH	23 hrs	501-1105

XMT-350 4 PACK RACK + DCA70SSIU4F





													1000		
MAKE	MODEL		INPUT POW	ER TO RACK		KVA	KW	DIMENSIO	NS (LWH)	WEIG	6HT	CAT-CLA	ss		
Miller	XMT-350 4 Pack	Rack	208-575 VAC	C, 50/60 Hz, 1 or 3 Phase		56.8	54.4	60" x 34" x	32"	520 lk	bs	912-4650)		
MAKE	MODEL	TIER	STYLE	KW PRIME (STANDBY)	DI	MENSION	IS	DRY WEIGHT	WET WEIGHT		TOTAL CAPAC		FUEL CONSUMPTION (FULL LOAD)	RUNTIME	CAT-CLASS
MultiQuip	DCA70SSIU4F	4F	Trailer	56 (62)	166	6″ x 72″ x	85″	4,420 lbs	5,300 lbs	1	03 gal		4.40 GPH	23 hrs	501-1055

XMT-350 6 PACK RACK + DCA125SSIU4F

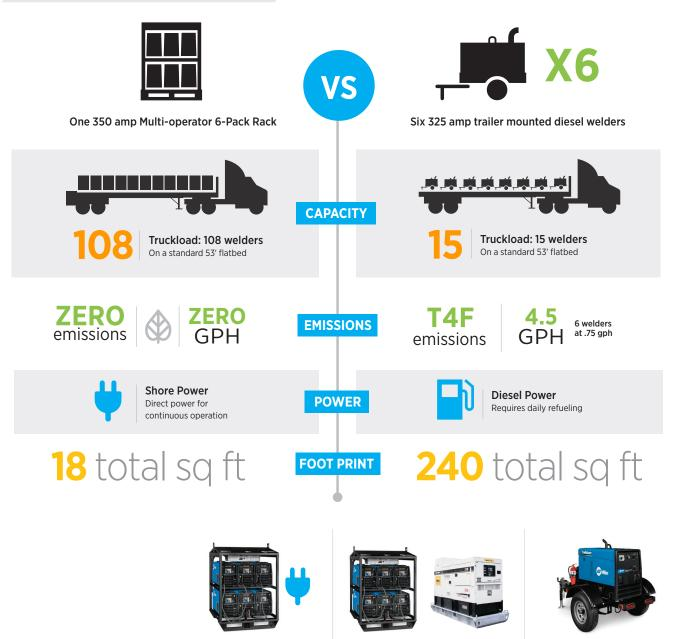




MAKE	MODEL		INPUT POW	ER TO RACK	KV	а кw	DIMENSIO	NS (LWH)	WEIGHT	CAT-CLA	ss		J.
Miller	XMT-350 6 Pack	Rack	208-575 VAC	C, 50/60 Hz, 1 or 3 Phase	85.	5 81.6	60" x 43" x	34″	759 lbs	912-4652			
MAKE	MODEL	TIER	STYLE	KW PRIME (STANDBY)	DIMENS	IONS	DRY WEIGHT	WET WEIGHT	TOTAI CAPA	L FUEL CTIY	FUEL CONSUMPTION (FULL LOAD)	RUNTIME	CAT-CLASS
MultiQuip	DCA125SSIU4F	4F	Skid	100 (110)	138″ x 50	6″ x 96″	6,065 lbs	7,475 lbs	169 ga	al	7.11 GPH	23 hrs	501-1105



WELDING QUICK REFERENCE



	ONE 6-PACK OF 350 AMP INVERTERS POWERED BY SHORE POWER	ONE 6-PACK OF 350 AMP INVERTERS POWERED BY 100KW PORTABLE GENERATOR	SIX DIESEL TRAILBLAZER 325D WELDERS
AMPERAGE OUTPUT POTENTIAL	2100 Amps	2100 Amps	1950 Amps
MAX RUN TIME	Unlimited	30 Hours	12 Hours per welder
FUEL CONSUMPTION PER HOUR *	0 Gal	5 Gal	4.5 Gal (.75 GPH per welder x 6 welders)
DIESEL PRICE PER GALLON AVG.	\$3.50	\$3.50	\$3.50
FUEL COST PER HOUR	\$0	\$17.50	\$15.75
WORK HOURS PER MONTH **	200	200	200
FUEL COST PER MONTH	\$0	\$3,500	\$3,150
LABOR COST TO REFUEL PER MONTH	\$0	\$53 ***	\$900 ****
TOTAL FUELING COST PER MONTH	\$0	\$3,553	\$4,050

* Fuel consumption will vary based on welding amperage. Example shown is based on 200 amps @ 100% Duty Cycle

** 10 hour shifts per day x 20 workdays per month

*** 15 minutes to fuel one generator (1) time every 3 days

**** 1.5 Hours per day to refuel (6) welders at \$30 per hour x 20 workdays per month





The newly enhanced mobile version of ProControl Telematics works with all mobile devices. It's easy to use and customers can launch it directly from the Herc Rentals App.

- Map my equipment
- Equipment near me
- Directions
- Equipment information



BRANCH LOCATIONS AND INFORMATION

TYPES OF BRANCHES



General Rental - Our classic fleet includes aerial, earthmoving, material handling, trucks and trailers, air compressors, compaction, lighting, and ProContractor specialty equipment includes professional grade tools.



ProSolutions - Industry-specific solutions-based services, includes power generation, climate control, remediation and restoration, and studio and production equipment.



ProResources - Industrial line of products and services that include equipment, supplies, tools, customized mobile tool rooms, and high-tech asset management systems.

OTHER SPECIALITY BRANCHES

ProTrucks - Herc Rentals is the only source you will need for a wide variety of quality commercial trucks and trailers ready for rent. Choose from various cab configurations, capacities, bed lengths, and tow packages **HES** - Herc Entertainment specializes in Film, TV, and Live Event rentals. We carry "entertainment specific" products to fit your production's needs. From aerial equipment, forklifts, carts, lighting equipment, generators, ground cover, and climate products.



Alabama

HUEYTOWN

405 Western Circle Hueytown, AL 35023 **9380** - ProSolutions - (205) 774-9199

MADISON

212 Lime Quarry Road Madison, AL 35758 **9355** - General - (256) 461-7384

MOBILE

1907 North Beltline Highway Mobile, AL 36618 9231 - ProSolutions - (251) 443-7151 9268 - General - (251) 470-8600

PELHAM

2150 Pelham Parkway Pelham, AL 35124 **9354** - General - (205) 988-8530

Arizona

GILBERT

775 East Baseline Road Gilbert, AZ 85233 **9631** - General - (480) 507-1680

PEORIA

12040 North 91st Avenue Peoria, AZ 85345 9428 - General - (602) 269-5931 9429 - ProSolutions - (602) 269-5931

PHOENIX 2010 North Black Canyon Road Phoenix, AZ 85009 **9630** - General - (714) 533-7694

TUCSON 6902 South Nogales Highway Tucson, AZ 85706 **9632** - General - (520) 573-1344

Arkansas

LITTLE ROCK 10800 I-30 Highway Little Rock, AR 72209 9237 - General - (501) 455-0009

SPRINGDALE 4269 Wagon Wheel Road Springdale, AR 72762 9237 - General - (479) 750-3313

California

ANAHEIM 3040 East Miraloma Avenue Anaheim, CA 92806 9635 - General - (714) 666-3100 9689 - ProTrucks - (714) 533-7694

BAKERSFIELD

6315 Snow Road Bakersfield, CA 93308 9648 - General - (661) 392-3661 2160 Saturn Court Bakersfield, CA 93308 9642 - ProSolutions - (661) 99-2463

BENICIA

5251 Industrial Way Benicia, CA 94510 **9748** - General - (707) 747-4444

BERKELEY 1475 Eastshore Highway Berkeley, CA 01749 9747 - General - (510) 559-4444

BURBANK 3111 Kenwood Street Burbank, CA 91505 9684 - HES General - (818) 840-8247 9683 - HES ProSolutions - (818) 840-8247



CARSON 22422 South Alameda Street Carson, CA 90810 9638 - General - (310) 233-5000 9676 - ProSolutions - (310) 233-5000

CHICO 571 Country Road Drive Chico, CA 95928 9725 - General - (530) 566-9335

CORTE MADERA

5750 Paradise Drive Corte Madera, CA 94925 **9740** - General - (415) 924-4444

FOOTHILL RANCH 25831 West Wright Street Foothill Ranch, CA 92610 9647 - General - (949) 581-7712

FRENCH CAMP 11285 Vallejo Court French Camp, CA 95231 9731 - General - (209) 982-9670

FRESNO 3057 South Golden State Frontage Fresno, CA 93725 9644 - General - (559) 497-1960

GALT 160 Enterprise Court Suite B Galt, CA 95632

9765 - ProResources - (707) 747-4444

INDIO 81-495 Industrial Place Indio, CA 92201 9641 - General - (760) 342-9008

LANCASTER 45710 North 23rd Street West Lancaster, CA 93536 9645 - General - (661) 945-1180

LIVERMORE 5237 Southfront Rd Livermore, CA 94551 9746 - General - (925) 373-4444 LOS ANGELES 17171 South Western Avenue Carson, CA 90810 9675 - ProSolutions - (310) 233-5000

MODESTO 2030 Crows Landing Road Modesto, CA 95358 9733 - General - (209) 581-9782

NORTH HOLLYWOOD 5556 Vineland Avenue North Hollywood, CA 91601 9633 - General - (818) 762-9282

OAKLAND 7727 Oakport Street Oakland, CA 94621 9705 - ProSolutions - (510) 633-2040

PACHECO 30 South Buchanan Circle Pacheco, CA 94553 **9726** - General - (925) 680-0316

PASO ROBLES 2140 Tractor Way Paso Robles, CA 93446 **9625** - General - (805) 226-9035

RIVERSIDE 929 West Lacadena Drive Riverside, CA 92501 9634 - General - (951) 684-4991 9674 - ProSolutions - (310) 233-5000

ROHNERT PARK 5500 Commerce Boulevard Rohnert Park, CA 94928 **9741** - General - (707) 586-6491

ROSEVILLE 10680 Industrial Avenue Roseville, CA 95678 9732 - General - (916) 781-9400 9602 - ProSolutions - (916) 781-9400

SALINAS 718 Abbott Street Salinas, CA 93901 **9735** - General - (831) 751-2444

SAN DIEGO
8014 Miramar Road
San Diego, CA 92126
9637 - General - (858) 566-5500
9679 - ProSolutions - (858) 566-5500

SAN FRANCISCO

435 South Van Ness Avenue San Francisco, CA 94103 **9749** - General - (415) 865-4444

SAN JOSE 1695 North 4th Street San Jose, CA 95112 **9738** - General - (408) 451-9320

SANTA MARIA 3475 Orcutt Road Santa Maria, CA 93455 9640 - General - (805) 934-0564

TAFT 800A Black Gold Court Taft, CA 93268 **9646** - General - (661) 763-1061

UKIAH 100 West Lake Mendocino Drive Ukiah, CA 95482 9744 - General - (707) 463-5844

UNION CITY 1333 Atlantic Street Union City, CA 945872 **9729** - General - (510) 324-2444

9761 - ProSolutions - (510) 633-2040 **9737** - ProTrucks - (510) 455-0009

VENTURA

3560 Market Street Ventura, CA 93003 **9639** - General - (805) 658-9100

WEST SACRAMENTO 901 Stillwater Road West Sacramento, CA 95605 9730 - General - (916) 372-2266

Colorado

DENVER 7750 East 96th Avenue Henderson, CO 80640 **9671** - General - (303) 650-9000

Connecticut

NORTH HAVEN 440 Sackett Point Road North Haven, CT 06473 9172 - General - (203) 287-0160

Florida

APOPKA
2620 West Orange Blosson Trail
Apopka, FL 32712
9379 - General - (407) 553-4400
9397 - ProSolutions - (407) 553-4400

CUTLER BAY 19380 SW 106th Avenue Cutler Bay, FL 33157 9352 - General - (305) 278-3940 9358 - ProSolutions - (305) 278-3960

FORT MYERS 2401 North Airport Road Fort Myers, FL 33907 **9348** - General - (239) 936-2700

JACKSONVILLE 11451 Philips Highway Jacksonville, FL 32256 9373 - General - (904) 262-5838

LAKELAND

4710 Drane Field Road Lakeland, FL 33811 **9301** - ProSolutions - (863) 644-2782 4609 Highway 92 East Lakeland, FL 33801 **9370** - General - (863) 668-0393

MIAMI 5850 NW 77th Court Miami, FL 33166 9350 - General - (904) 262-5838

ORLANDO 10655 Central Port Drive Orlando, FL 32824 9372 - General - (407) 240-2132

PANAMA CITY
1329 15th Street
Panama City, FL 32401
9280 - General - (407) 240-2132
9281 - ProSolutions - (407) 240-2132

PENSACOLA 3838 Navy Boulevard Pensacola, FL 32507 **9274** - General - (850) 455-3928

POMPANO BEACH 470 SW 9th Terrace Pompano Beach, FL 33069 9367 - General - (954) 970-6880

RIVIERA BEACH

3849 West BlueHeron Boulevard Riviera Beach, FL 33404 **9351** - General - (561) 848-4336

SANFORD 1501 West 1st Street Sanford, FL 32771 **9375** - General - (407) 268-3964

SARASOTA 3450 North Washington Boulevard Sarasota, FL 34234 **9371** - General - (941) 360-9552

TAMPA 5725 Adamo Drive Tampa, FL 33619 **9368** - General - (813) 623-6581

TARPON SPRINGS

39418 US Highway 19 N Tarpon Springs, FL 34689 **9369** - General - (727) 938-5922

Georgia

ATHENS 1750 Monroe Highway Athens, GA 30606 9335 - General - (770) 725-2092

ATLANTA 1361 Southland Circle Atlanta, GA 30318 **9337** - General - (404) 351-5920

AUGUSTA 2017 Rawley Road Augusta, GA 30906 9333 - General - (706) 796-0823

COLLEGE PARK 4916 Clark Howell Highway College Park, GA 30349 9336 - General - (404) 765-9226

COVINGTON 11689 GA Highway 142 Covington, GA 30014 9343 - General - (678) 660-7500

EAST POINT 2251 Sylvan Road Suite 700 East Point, GA 30344 9384 - HES General - (404) 762-5636 9310 - ProSolutions - (404) 559-9899 FAYETTEVILLE 500 Sandy Creek Road Fayetteville, GA 30214

9304 - HES General - (404) 615-7663 LAGRANGE

200 Davis Road Lagrange, GA 30240 **9347** - General - (706) 883-6172

MACON 4690 Broadway Lane Macon, GA 31206 9327 - General - (478) 788-1333

MARIETTA 1013 Sandy Plains Road Marietta, GA 30066 9339 - General - (770) 423-0700

NORCROSS 6664 Dawson Boulevard Norcross, GA 30093 9338 - General - (770) 448-6780

SAVANNAH 514 Bourne Avenue

Garden City, GA 31418 **9346** - General - (912) 964-9474

VALDOSTA 1624 James P Rodgers Drive Valdosta, GA 31601 9342 - General - (229) 244-8301

WINSTON 2750 Strawn Road Winston, GA 30187 9344 - General - (678) 838-0481

Hawaii

HONOLULU 1176 Mikole Street Honolulu, HI 96819 9760 - General - (808) 848-1016

KAPOLEI 91-209 Kalaeloa Boulevard Kapolei, HI 96707 **9777** - General - (808) 682-8200

KONA 74-591 Honokohau Street Kailua Kona, HI 96740 **9779** - General - (808) 331-1304

Illinois

CHICAGO 4039 South Peoria Street Chicago, IL 60609 9113 - General - (773) 247-6297 2424 South Wabash Avenue Chicago, IL 60616 9137 - General - (312) 842-7114

NAPERVILLE 31W350 Diehl Road Naperville, IL 60563 9113 - ProSolutions - (630) 369-4100

Indiana

FORT WAYNE 3250 West Coliseum Boulevard Fort Wayne, IN 46808 **9102** - General - (260) 482-2224

INDIANAPOLIS 9010 Corporation Drive Indianapolis, IN 46256 9132 - General - (317) 849-5124

PORTAGE 6611 Shepherd Drive Portage, IN 46368 9123 - General - (219) 787-8448

Kentucky

LOUISVILLE 13159 Middletown Indust. Boulevard Louisville, KY 40223 9166 - General - (502) 245-8211

Louisiana

BATON ROUGE 8080 Airline Highway Baton Rouge, LA 70815 9240 - General - (225) 926-9239

7250 Exchequer Drive Baton Rouge, LA 70809 9232 - ProSolutions - (225) 756-0701

BOSSIER CITY 5000 Industrial Extension Bossier City, LA 71112 9441 - General - (318) 752-4414

GONZALES 37486 Highway 30 Gonzales, LA 70737 **9243** - General - (225) 647-2500

HercRentals[®]

HARVEY 1421 MacArthur Avenue Harvey, LA 70058 9288 - ProSolutions - (504) 371-6631

KENNER 141 West Airline Highway Kenner, LA 70062 **9242** - General - (504) 441-8100

SULPHUR 1853 Patton Street Sulphur, LA 70665 **9445** - General - (337) 625-3551 **9483** - ProSolutions - (337) 882-1201

Maine

SCARBOROUGH 148 Pleasant Hill Road Scarborough, ME 04074 9180 - General - (207) 885-0101

Mayland

BALTIMORE 5501 O'Donnell Street Baltimore, MD 21224 **9112** - General - (410) 633-7000

FREDERICK 4622 Wedgewood Boulevard Frederick, MD 21703 **9114** - General - (301) 696-3040

UPPER MARLBORO 8400 Westphalia Rd Upper Marlboro, MD 20774 9169 - General - (301) 736-8740 9170 - ProSolutions - (301) 996-1415

Massachusetts

BILLERICA 257 Boston Road Billerica, MA 01862 9107 - General - (800) 654-6659 9188 - ProSolutions - (800) 654-6659

BOSTON

45 Gerard Street Boston, MA 02119 9162 - General - (617) 442-4210 9157 - ProSolutions - (617) 442-4210

WORCESTER

183 SW Cutoff Worcester, MA 01604 **9108** - ProSolutions - (508) 757-0620

Michigan

ERIE 6333 South Dixie Highway Erie, MI 48133 9127 - General - (734) 848-3092

ROMULUS 29125 Smith Road Romulus, MI 48174 **9128** - General - (734) 595-7075

Mississippi

RICHLAND 320 Highway 49 South Richland, MS 39218 9239 - General - (601) 939-0986

TUPELO 1175 D.L. Collums Drive Tupelo, MS 38801 **9213** - General - (662) 680-3183

Missouri

JOPLIN 2315 East 7th Street Joplin, MO 64801 9472 - General - (417) 659-8763

KANSAS CITY 707 East 16th Street Kansas City, MO 64108

9422 - General - (816) 221-7788 1735 Charlotte Street Kansas City, MO 64108 **9424** - ProSolutions - (816) 490-4100

SPRINGFIELD 1907 East Bergman Springfield, MO 65801 **9423** - General - (417) 865-5561

SAINT LOUIS 3030 Market Street Saint Louis, MO 63103 **9456** - General - (314) 534-8300

SAINT PETERS 8016 Veteran's Memeorial Parkway Saint Peters, MO 63376 9426 - General - (636) 696-4004

Nebraska

OMAHA 5604 Center Street Omaha, NE 68106 9448 - General - (402) 551-3447

Nevada

LAS VEGAS 4555 Wynn Road Las Vegas, NV 89103 9661 - General - (702) 791-1100 9663 - ProSolutions - (702) 791-1100

SPARKS

1610 Kleppe Lane Sparks, NV 89431 **9720** - General - (775) 359-9090

New Jersey

EAST BRUNSWICK 49 West Ferris Street East Brunswick, NJ 08816 **9173** - General - (732) 432-7210

FAIRFIELD 19-25 Route 46 West Fairfield, NJ 07004 9140 - General - (973) 439-5641

HACKENSACK 49 Wesley Street Hackensack, NJ 07606

Hackensack, NJ 07606 9175 - General - (201) 968-0991

NEWARK 87 Doremus Avenue Newark, NJ 07105

9144 - General - (973) 776-9700 **9176** - ProSolutions - (973) 776-9700 67-85 Doremus Avenue Newark, NJ 07105 **9167** - General - (973) 589-7540

TOMS RIVER 1408 Lakewood Road Toms River, NJ 08755 9179 - General - (732) 504-0880

New Mexico

ALBUQUERQUE 3601 Osuna Road NE Albuquerque, NJ 87109 9604 - General - (505) 344-5500

New York

ASTORIA

19-01 Steinway Street Astoria, NY 11105 **9151** - General - (718) 777-5126

BRONX

3967 Provost Avenue Bronx, NY 10466 **9181** - ProSolutions - (973) 776-9700

FARMINGDALE 206 NY - 109

Farmingdale, NY 11735 9191 - General - (631) 694-4422 9146 - ProSolutions - (631) 694-4422

LATHAM

3 Avis Drive Latham, NY 12110 **9139** - General - (518) 783-4598

LIVERPOOL 4578 Buckley Road Liverpool, NY 13088 9145 - General - (315) 622-4939

MOUNT VERNON 802 South 3rd Avenue Mt. Vernin, NY 10550

9178 - General - (718) 231-7693

TONAWANDA 125 Milens Avenue Tonawanda, NY 14150 9147 - General - (716) 876-4779

North Carolina

APEX 2016 Lufkin Road Apex, NC 27539 9319 - General - (919) 303-6758

ARDEN 30 Walden Drive Arden, NC 28704 9329 - General - (828) 654-7376

AYDEN 5886 Ernest Taylor Road Ayden, NC 28513 **9329** - General - (252) 746-8911

CHARLOTTE

901 Westinghouse Boulevard Charlotte, NC 28273

9320 - General - (704) 504-8539

9235 - ProResources - (704) 504-8539

9312 - ProSolutions - (704) 504-8539 4429 Equipment Charlotte, NC 28269 **9321** - General - (704) 598-0241

CLAYTON 7950 US-70 Business Hwy West Clayton, NC 27520 **9314** - General - (919) 359-3570

DURHAM 1002 Ellis Road Durham, NC 27520 9324 - General - (919) 598-1935

FAYETTEVILLE 608 Middle Road Fayetteville, NC 28312 **9340** - General - (910) 483-9666

GREENSBORO

1140 O'Henry Boulevard Greensboro, NC 27415 **9318** - General - (336) 275-0775

KNIGHTDALE

532 Three Sisters Road Knightdale, NC 27545 9133 - General - (919) 679-6009 9134 - ProSolutions - (919) 679-6009

RALEIGH

1409 Capital Boulevard Raleigh, NC 27603 **9325** - General - (919) 834-2527

SHELBY 1859 East Dixon Boulevard Shelby, NC 28152 **9313** - General - (704) 482-4223

WILMINGTON 5935 Market Street Wilmington, NC 28405 9326 - General - (910) 799-9751

WINSTON-SALEM 1400 Martin Luther King Winston-Salem, NC 27107 **9323** - General - (336) 788-8640

North Dakota

BISMARCK

3101 Morrison Avenue Bismarck, ND 58504 **9452** - General - (701) 224-3500

WILLISTON

5823 Jefferson Lane Williston, ND 58801 **9461** - General - (701) 609-5561

Ohio

BEDFORD HEIGHTS 21913 Aurora Road Bedford Heights, OH 44146 **9154** - General - (216) 587-4372

CINCINNATI

1438 East Galbraith Road Cincinnati, OH 45215 **9153** - General - (513) 242-8106

COLUMBUS 523 Stimmel Road Columbus, OH 43223 9131 - General - (614) 443-4547

NEW PHILADELPHIA 1140 West High Avenue New Philadelphia, OH 44663 **9138** - General - (330) 308-0241

Oklahoma

CHICKASHA 725 East Choctaw Chickasha, OK 73018 **9506** - General - (405) 224-0164

DURANT 2800 North 1st Avenue Durant, OK 74701 9509 - General - (580) 924-5683

ENID 1702 North Van Burden Enid, OK 73703 **9508** - General - (580) 234-7368

NEWCASTLE 3231 North Meridian Newcastle, OK 73065 **9565** - ProSolutions - (405) 482-7024 **OKLAHOMA CITY** 5222 North Bryant Avenue Oklahoma City, OK 73121 **9460** - General - (405) 424-8822

PONCA CITY 1415 West South Avenue Ponca City, OK 74601 **9501** - General - (580) 765-6956

SHAWNEE 14103 South Highway 177 Shawnee, OK 74804 **9502** - General - (405) 273-7530

STILLWATER 123 South Perkins Road Stillwater, OK 74074 **9503** - General - (405) 372-7666

TULSA 4445 South Mingo Road Tulsa, OK 74146 **9459** - General - (918) 622-7150

Oregon

COBURG 90675 Roberts Road Coburg, OR 97408 9716 - General - (541) 431-1170

PORTTLAND 4939 NE Columbia Boulevard Portland, OR 97218

9724 - General - (503) 287-5789 **9701** - ProSolutions - (503) 287-5789

SALEM 404520 Cherry Avenue NE Salem, OR 97303 9718 - General - (503) 390-1945

Pennsylania

ALLENTOWN 4950 West Tilghman Street Allentown, PA 18104 **9136** - General - (610) 391-1890

GLENSHAW 2001 Williams Fynn Highway Glenshaw, PA 15116 **9161** - Genral - (412) 487-7919 **9159** - ProSolutions - (412) 487-7920

HARRISBURG

470 Penhar Road Harrisburg, PA 17111 **9150** - General - (717) 564-5249

 PHILADELPHIA

 6951 Norwitch Drive

 Philadelphia, PA 19153

 9163 - General - (215) 749-1290

9183 - ProSolutions - (215) 749-1290 **9135** - ProTrucks - (215) 749-1290

South Carolina

COLUMBIA 131 Court Road Columbia, SC 29203 9330 - General - (803) 786-2900

GREER 302 East Frontage Road Greer, SC 29651 9322 - General - (864) 877-1806

MYRTLE BEACH 4805 Highway 501 Myrtle Beach, SC 29579 9316 - General - (843) 236-2369

CHARLESTON 6445 Fain Road Charleston, SC 29418 9331 - General - (843) 572-5904

Tennessee

CHATTANOOGA 1913 East 24th Street Place Chattanooga, TN 37404 **9306** - General - (423) 624-6955

KNOXVILLE 2804 John Deere Drive Knoxville, TN 37917 **9307** - General - (856) 546-3700

MEMPHIS 673 East Brooks Road Memphis, TN 38116 **9201** - General - (901) 398-43720

NASHVILLE 1320 Murfreesboro Road Nashville, TN 37217 9209 - General - (615) 365-8888 9360 - ProSolutions - (615) 365-8888

Texas

AUSTIN 3737 Airport Boulevard Austin, TX 78722 9419 - General - (512) 472-5038

BEAUMONT

6325 Highway 347 Beaumont, TX 77705

9419 - General - (409) 727-1390 3440 West Cardinal Drive Beaumont, TX 77705 **9482** - ProSolutions - (409) 842-2294

CLUTE 531 South Brazosport Blvd Clute, TX 77531 **9479** - General - (979) 265-4060

CONROE 777 Interstate 45 Conroe, TX 77301 9409 - General - (936) 441-0501

CORPUS CHRISTI 313 South Padre Island Drive Corpus Christi, TX 78405 9411 - General - (361) 289-1204

DEER PARK 1002 Clay Court Deer Park, TX 77536 9481 - General - (218) 478-7921

9049 - ProResources - (218) 478-7921

1110 Howard Park Deer Park, TX 77536 **9480** - ProSolutions - (218) 4478-6394

DENTON 4637 West University Denton, TX 78405 **9504** - General - (940) 484-5288

EL PASO 830 Pendale Road El Paso, TX 79907 9403 - General - (915) 590-9399

FORT WORTH 4901 Carey Street Fort Worth, TX 76119 9463 - General - (817) 625-5521 9464 - ProSolutions - (817) 625-5521

HOUSTON

3920 North Freeway Houston, TX 77022

9404 - General - (713) 884-8066
9405 - ProSolutions - (713) 884-8066
6230 South Loop
Houston, TX 77087
9412 - General - (713) 641-2391
9413 - ProSolutions - (713) 641-2391

LA FERIA 1801 West Expressway 83 La Feria, TX 78559 9410 - General - (956) 797-4747

LONGVIEW 5001 West Loop 281 Longview, TX 75607 9469 - General - (903) 757-4171

MCKINNEY 193 Industrial Boulevard McKinney, TX 75069 9522 - General - (469) 796-4130

MIDLAND 8282 IH 20 West Midland, TX 79706 9449 - General - (432) 563-0361

SAN ANTONIO 668 North WW White Road San Antonio, TX 78219 **9416** - General - (210) 661-4281

TEXAS CITY 102 HIghway 146 North Texas City, TX 77590 **9407** - General - (409) 945-5131 **9406** - ProSolutions - (409) 945-5131

Utah

68

OREM 840 N Industrial Park Drive Orem, UT 84057 9401 - General - (801) 226-1392

WEST VALLEY CITY 2120 South Weste West Valley City, UT 84119 **9615** - General - (801) 977-9944

Virginia

GAINESVILLE 5529 Wellington Road Gainesville, VA 20155 **9155** - General - (703) 753-9494

RICHMOND

9300 Burge Avenue Richamond, VA 23237 **9160** - General - (804) 271-6473

ROANOKE 2315 Patterson Avenue Roanoke, VA 24016 9125 - General - (540) 982-0005

STERLING 23745 Pebble Run Place Sterling, VA 20166 **9156** - General - (703) 996-1415

VIRGINIA BEACH 717 South Military Highway Virginia Beach, VA 23464 9120 - General - (757) 424-2110

Washington

BELLEVUE 13200 Bel-red Road Bellevue, WA 98005 9712 - General - (425) 453-4045

BELLINGHAM 1840 North State Street Bellingham, WA 98225 **9769** - General - (360) 734-2900

BURLINGTON 1681 Fisher Lane Burlington, WA 98233 **9719** - General - (360) 707-5571

DES MOINES 22868 Pacific Highway South Des Moines, WA 98198 9719 - ProSolutions - (206) 878-6482

EVERETT 3516 McDougall Avenue Evertte, WA 98201 9714 - General - (425) 303-6900

FIFE 4403 20th Street East Fife, WA 98424 9722 - General - (253) 922-3852 MOSES LAKE 9147 Tydall Road NE Moses Lake, WA 98837

9755 - ProSolutions

OLYMPIA 9404 Kimmie Street SW Olympia, WA 98512 9710 - General - (360) 491-9424

RICHLAND 266 Wellsian Way Richland, WA 99352 9711 - General - (509) 943-1163

SEATTLE 5055 4th Avenue South Seattle, WA 98134

9721 - General - (206) 934-5700 4233 Leary Way NW Seattle, WA 98107 **9781** - General - (206) 782-4200

SPOKANE VALLEY 328 North Fancher Road Spokane Valley, WA 99212 **9782** - General - (509) 535-4261

West Virginia

SOUTH CHARLESTON 1000 Kramer Street South Charleston, WA 25309 9126 - General - (304) 744-7368

Wisconsin

OAK CREEK 950 West Rawson Avenue Oak Creek, WA 53154 9141 - General - (414) 768-1811

Wyoming

CHEYENNE 707 East Fox Farm Road Cheyenne, WA 82007 9601 - General - (307) 635-1255

HercRentals[®]

Alberta

ANZAC 118 Gilmore Drive Anzac, AB TOP1J0 8529 - General - (780) 334-2024 8528 - ProSolutions - (780) 334-2024

BONNYVILLE Unit 103 7301-50 Avenue Bonnyville, AB T9N 2P3 8516 - General - (780) 812-3433

CALGARY

4747 25 Street S.E. Calgary, AB T2B 3R9 **8504** - General - (403) 287-9494

8526 - ProSolutions - (403) 287-9494 116 Meridian Road SE Calgary, AB T2A 1X2 **8506** - General - (403) 2248-5414 4398 112 Avenue SE Calgary, AB T2C 2KC

8513 - General - (403) 723-3002

EDMONTON

8660 61 Avenue Edmonton, AB T6E 5P6 **8505** - General - (780) 435-3711 7905 50 Street Edmonton, AB T6B 1ES **8520** - General - (780) 465-2100

5708 67 Avenue Edmonton, AB T6BB 3P8

8523 - ProResources - (780) 450-7901

8660 61 Avenue Edmonton, AB T6E 5P6 8533 - ProSolutions - (780) 400-0998

FORT MCMURRAY 105 MacKay Crescent Fort McMurray, AB T9H 4C9 8502 - General - (780) 743-6233

FORT SASKATCHEWAN 11230 88 Avenue Fort Saskatchewan, AB T8L 3W5 8530 - General - (780) 992-7218

GRAND PRAIRIE 10801 78 Avenue Grand Prairie, AB T8W 2L2 8503 - General - (780) 538-9499 8525 -ProSolutions - (780) 538-9499

HINTON

113 King Street Hinton, AB T7V 1G7 **8576** - General - (780) 740-0236

RED DEER 7899 Gaetz Avenue Red Deer, AB T4P 2S4 **8501** - General - (403) 342-7220

WHITECOURT

5221 59 Street Whitecourt, AB T7S 1N9 **8521** - General - (780) 778-4411

British Columbia

SURREY 12135 86 Avenue Surrey, BC V3W 3H8 **8507** - General - (604) 599-7368

Manitoba

WINNIPEG 1600 Gamble Place Winnipeg, MB R3T 3L7 8510 - General - (204) 488-4929

New Brunswick

SAINT JOHN 165 McIlveen Drive Saint John, NB E2J 4Y7 **8221** - General - (506) 645-2277

Nova Scotia

DARTMOUTH 590 Windmill Road Dartmouth, NS B3B 1B5 8232 - General - (902) 468-2277

Ontario

CAMBRIDGE 500 Collier MacMillan Drive Cambridge, ON N1R 6R5 8240 - General - (519) 624-7940

ETOBICOKE 35 Claireville Drive Etobicoke, ON M9W 5z7 8225 - ProSolutions - (416) 679-4180 HAMILTON 2418 Barton Street East Hamilton, ON L8E 2W7 8222 - General - (905) 545-2233

KINGSTON 15 Terry Fox Drive Kingston, ON K7M 7K5 **8208** - General - (905) 545-2233

LONDON 26 Royce Court London, ON N6E 1L1 8224 - General - (519) 649-7014

OSHAWA 411 Bloor Street Oshawa, ON L1J 5Y5 8223 - General - (905) 404-8411

OTTAWA 860 Belfast Road Ottawa, ON K1G 0Z6 8223 - General - (613) 244-4388 8214 - ProSolutions - (613) 244-4388

SARNIA 526 Vidal Street South Sarnia, ON N7T 2V6 **8207** - General - (519) 336-4020 **8250** - ProSolutions - (519) 336-4020

SAINT CATHARINES 278 Saint Paul Street Saint Catharines, ON L2S 2E7 8205 - General - (905) 687-8255

TORONTO 6900 Finch Avenue Toronto, ON M9W 0A8 **8203** - General - (416) 679-4180

WINDSOR 5225 County Road 42 Windsor, ON N8N 2M1 8206 - General - (519) 972-8144

Saskatchewan

REGINA 625 Winnipeg Street Regina, SK S4P 3C6 **8514** - General - (306) 775-2214

SASKATOON 3611 Arthur Rose Avenue Regina, SK S7P 0A9 **8515** - General - (306) 242-5853



ProResources INDEX

A

Air Drills 13 Air Grinders 13 15 Air Impact Wrenches 14 Air Manifold 14 Air Powered Fans 15 Air Saws 15 Air Tools 12

В

Blowers 16

С

Cable Pulling 38 Chain Hoists 45 46 Conduit Bending 38 Cylinders 22

D

Delivery Fleet 6 Dollies 47 Drill Press 19 20 Drills 14

Е

Electric Drills 19 Electric LED Light Towers 31 32 Electric Saws 20 Electric Tools 19 Electric Welders 57

F

Fans 16 Flange Spreaders 42

G

Grinders 13 15

Н

Hand Trucks 47 Hazardous Location Lighting 29 Hazardous Location Lights 29 Hydraulic Torquing 24 Hydrostatic Test Pumps 23

J

Jacks 22

L

LED Light Towers 31 32 Light Towers 31 32

Μ

Metal Halide Light Towers 29 31 32





Notes

Ρ

Pipe Beveling Tools 36 Pipe Stand 37 Pipe Threading 35 Plasma Cutters 55 Pneumatic Tourging 24

R

Rock Drill 14

S

Sheaves 39 Small Portable Lighting 28 Solar Light Towers 32 Storage Containers 51 52

T

Tourqing Accessories 25 Tourquing 24 Tow Behind Light Towers 29 31 32

V

Vises 37

W

Welders - Electric 57 Welders - Engine Driven 56 Welders - Multi Operator Racks 57





Call 888-777-2700 for rates and reservations HercRentals.com